



# Statistical Bulletin: **2020/21**

1 April 2020 to 31 March 2021



# Contents

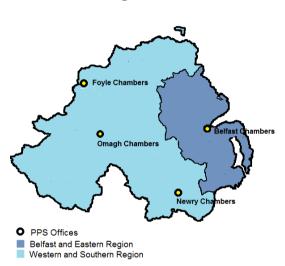
Introduction	
The Public Prosecution Service	1
About this Bulletin	2
Summary of Key Points	3
Files Received by File Type and PPS Region / Function (Table 1a)	3
Files Received from Police by Offence Classification (Table 1b)	
Files Submitted to PPS by Other Departments / Agencies (Table 1c)	
Information Requests Submitted to Police by Request Type and PPS Region / Functi	
(Table 2)	4
Prosecutorial Decisions Issued by Decision Type and PPS Region / Function (Table 3	
Prosecutorial Decisions Issued – Reasons for No Prosecution by PPS Region / Func	
(Table 3b)	5
Number of Days Required for the Issue of Prosecutorial Decisions by Decision Type	
(Median and 80th Percentile) (Table 3c)	
Summonses Issued in Police Cases by Service Method and PPS Region (Table 4)	5
Defendants Dealt with in the Crown Court by Outcome and DDS Degion (Function	3
Defendants Dealt with in the Crown Court by Outcome and PPS Region / Function	_
(Table 5a)	5
Defendants Dealt with in the Magistrates' and Youth Courts by Outcome and PPS Re	_
Function (Table 5b)	
Table 1a: Files Received by File Type and PPS Region / Function	
Table 1b: Files Received from Police by Offence Classification	
Table 1c: Files Submitted to PPS by Other Departments / Agencies	
Table 2: Information Requests Submitted to Police by Request Type and PPS Region /	
	10
Table 3a: Prosecutorial Decisions Issued by Decision Type and PPS Region / Function	
Table 3b: Prosecutorial Decisions Issued - Reasons for No Prosecution by PPS Region	
Function	
Table 3c: Number of Days <sup>1</sup> Required for the Issue of Prosecutorial Decisions by Decision	
Type (Median and 80th Percentile) <sup>23</sup>	13
Table 4: Summonses Issued in Police Cases by Service Method and PPS Region	
Table 5a: Defendants Dealt with in the Crown Court by Outcome and PPS Region / Fun	
Table 5b: Defendants Dealt with in the Magistrates' and Youth Courts by Outcome and	
Region / Function	16
Explanatory Notes	17
Table 1a	17
Table 1b	17
Table 1c	17
Table 2	18
Table 3a	18
Table 3b	
Table 3c	
Table 4	
Table 5a	
Table 5b	
Tables 5a and 5b	
User Information	
Data sources and validations	
Rounding conventions	
Official Statistics	
Future publications	
Copyright	21

#### Introduction

# **The Public Prosecution Service**

The Public Prosecution Service for Northern Ireland (PPS), which is headed by the Director of Public Prosecutions, is the principal prosecuting authority in Northern Ireland. In addition to taking decisions as to prosecution in cases investigated by the police, it also considers cases investigated by other statutory authorities, such as HM Revenue and Customs.

The primary role of the PPS is to reach decisions to prosecute or not to prosecute and to have responsibility for the conduct of criminal proceedings. A range of options is also available for dealing with offenders other than through prosecution. These options include cautions, informed warnings and youth conferencing. Prosecutors may also refer offenders to the National Driver Alertness Scheme or to a Community Restorative Justice Scheme.



**PPS Regional Structure** 

There are two PPS regions. Each of the regions, Belfast and Eastern Region and Western and Southern Region, is headed by an Assistant Director (AD). The AD is responsible for working with the courts and the police to provide a high quality prosecution service in their area. The regions deal with a wide range of cases, from the less serious summary cases, which are heard in the Magistrates' Courts, through to more serious indictable cases which are heard in the Crown Court.

In addition there are four legal sections, based in PPS Headquarters, which are also headed at AD level. These are as follows:

- The Serious Crime Unit deals with a range of the most serious offences including murder, manslaughter, rape and other serious sexual offences, modern slavery, human trafficking and related offences;
- Central Casework Section which deals with some of the most high profile and difficult cases in Northern Ireland, including files relating to terrorism and organised crime;
- Fraud and Departmental Section which deals with serious and complex fraud files submitted by the police, as well as files from public bodies; and
- High Court and International Section which deals with a range of specialist legal matters (for example, High Court bail applications, extradition and appeals to the Court of Appeal).

Corporate Services is responsible for the organisation's support services such as Policy and Information, Finance, Resource Management, Communications and ICT, as well as the Victim and Witness Care Unit (VWCU).

#### **About this Bulletin**

This bulletin presents key statistics on the activity of the PPS, including caseloads and prosecutorial decisions. It also includes data on the outcomes of prosecutions at court. The report provides information for the 2020/21 financial year (i.e. 1 April 2020 to 31 March 2021) and includes comparisons for 2019/20. Where appropriate detailed notes have been provided, which give an explanation of the relevant PPS processes and procedures.

Statistics for the financial year have been finalised.

Impact of the COVID-19 Pandemic

Please note that the figures contained within this report reflect a period in which the impact of the COVID-19 pandemic was felt across the criminal justice system in Northern Ireland. For example, the 2020/21 financial year has seen reduced levels of crime generally, as evidenced by police recorded crime statistics. The volume of business carried out in the criminal courts has also been severely affected by the pandemic. During the early months of the emergency, all court business was restricted to only four main court 'hubs' in Belfast, Lisburn, Dungannon and Londonderry, with only urgent matters being dealt with. As a result, the PPS was constrained in terms of the numbers of new cases that could be listed in the Crown, Magistrates' and Youth Courts.

#### Further Information

If you have any feedback, questions or requests for further information about this bulletin, please contact us as follows:

Statistics and Research Policy and Information Unit Public Prosecution Service Belfast Chambers 93 Chichester Street Belfast BT1 3JR

Tel: 02890 897100

Deaf / hard of hearing (SMS): 07795 675528

Email: <a href="mailto:info@ppsni.gsi.gov.uk">info@ppsni.gsi.gov.uk</a> Website: <a href="mailto:www.ppsni.gov.uk">www.ppsni.gov.uk</a>

# **Summary of Key Points**

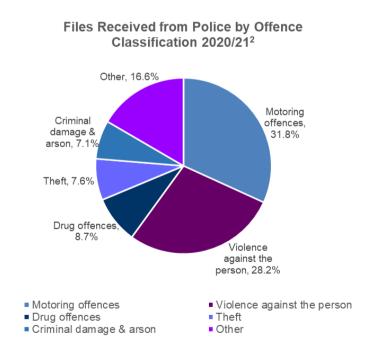
Figures quoted are for the 2020/21 financial year, 1 April 2020 to 31 March 2021, unless otherwise stated. This summary should be read together with the explanatory notes and user information provided (see pages 17-21).

# Files Received by File Type and PPS Region / Function (Table 1a)

- The PPS received 40,656 files during 2020/21. This was a decrease of 6.2% on 2019/20 (43,332).
- Just under half (48.9%) of all files received during the current period related to summary offences, 46.0% to hybrid offences and 5.2% to indictable offences.

# Files Received from Police by Offence Classification<sup>1,2</sup> (Table 1b)

- During this financial year, PPS received a total of 40,172 files from police. This represents a 5.2% decrease on the previous financial year (42,383).
- In terms of files received by offence classification, the majority fell into two categories; 'motoring' (31.8%) and 'violence against the person' (28.2%).
- The only offence classification that has shown an increase in the number of files received compared with 2019/20 was 'motoring offences' (+18). All other classifications saw a decrease. The largest decrease in the number of files received was for 'theft' (-806). There was a small percentage increase for 'motoring offences' (+0.1%). The classification of 'theft' had the largest percentage decrease in files received (-20.8%).



<sup>&</sup>lt;sup>1</sup> 'Police' includes the Police Service of Northern Ireland, Belfast/Londonderry Harbour Police, British Transport Police and Metropolitan Police Service.

<sup>&</sup>lt;sup>2</sup> The 'Other' category consists of 'Sexual Offences' 3.6%, 'Public order' 3.4%, 'Burglary' 1.9%, 'Possession of weapons' 1.8%, 'Fraud' 1.4%, 'Robbery' 0.3% and 'Other Miscellaneous offences' 4.2%

# Files Submitted to PPS by Other Departments / Agencies (Table 1c)

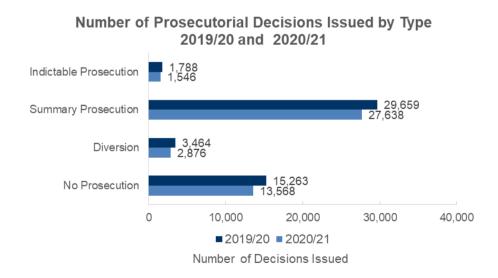
- A total of 484 files were submitted to PPS by departments and agencies during 2020/21, representing a 49.0% decrease on 2019/20 (949).
- During this period, the majority of files were submitted either by the Driver and Vehicle Agency (52.7%) or the Department for Communities (14.0%).

# Information Reguests Submitted to Police by Reguest Type and PPS Region / Function (Table 2)

- A total of 26,387 information requests were submitted to police during 2020/21, a decrease of 12.9% on the previous financial year (30,301).
- More than half of all requests submitted during the current period were 'Post Decision Information Requests' (54.5%), 29.2% were 'Decision Information Requests' and 16.1% were 'Full File Requests'.

# Prosecutorial Decisions Issued by Decision Type and PPS Region / Function (Table 3a)

- During 2020/21, 45,628 prosecutorial decisions were issued by the PPS, a decrease of 9.1% on the total issued during 2019/20 (50,174).
- The Test for Prosecution was met in the majority of cases considered by public prosecutors during the current period. Of the 45,628 decisions issued, 70.3% were for prosecution (29,184) or for diversion from the courts (2,876). This was similar to 2019/20 (69.6%).
- Comparing 2019/20 and 2020/21, there was a 7.2% decrease in the number of decisions to prosecute. This comprised of a 13.5% decrease in indictable prosecution decisions, while summary prosecution decisions also decreased by 6.8%. The number of diversionary decisions fell by 17.0% while no prosecution decisions decreased by 11.1%.



#### Prosecutorial Decisions Issued – Reasons for No Prosecution by PPS Region / Function (Table 3b)

• Of the 13,568 no prosecution decisions issued during 2020/21, 97.2% did not pass the evidential test. The remaining 2.8% did not pass the public interest test.

# Number of Days Required for the Issue of Prosecutorial Decisions by Decision Type (Median and 80th Percentile)<sup>3,4,5,6</sup> (Table 3c)

- Median calendar days required for the issue of an indictable prosecution decision increased by 60 days during the current period to 208 days, up from 148 days in 2019/20.6
- During 2020/21, summary prosecution decisions required a median of 4 days, which is the same as in the previous financial year.
- Cautions required a median of 4 days (the same as 2019/20), informed warnings 5 days (3 days in 2019/20) and youth conferences 3 days, which is the same as 2019/20.

# Summonses Issued in Police Cases by Service Method and PPS Region (Table 4)

- A total of 23,308 summonses were issued in police cases during 2020/21, a decrease of 25.0% on 2019/20 (31,082). Comparing 2019/20 and 2020/21, the number of summonses issued via postal service increased by 8.0% while those issued via personal service decreased by 69.6%.
- During 2020/21, 82.7% of summonses issued were served on the defendant by post (57.4% in 2019/20) and the remaining 17.3% via personal service by police (42.6% in 2019/20).

## Defendants Dealt with in the Crown Court by Outcome and PPS Region / Function (Table 5a)

- During 2020/21, 1,077 defendants were dealt with in the Crown Court. This was a decrease of 31.7% on 2019/20 (1,576).
- Of the defendants dealt with during the current period, 91.6% were convicted (87.6% in 2019/20) and 7.1% were acquitted (11.9% in 2019/20).
- At 91.6% in 2020/21, the conviction rate represents a 4.1 percentage point increase on 2019/20 (87.6%).

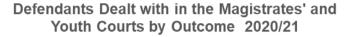
<sup>&</sup>lt;sup>3</sup> Timeliness data were previously presented as average (mean) figures. This has now been amended to reflect the values at the median (50th percentile) and 80th percentile (see explanatory notes, page 19). This is in line with the approach taken by the Department of Justice for Northern Ireland. Mean data can be provided on request.

<sup>&</sup>lt;sup>4</sup> Reflects police cases only.

<sup>&</sup>lt;sup>5</sup> Median and 80<sup>th</sup> percentile days include time taken for police to respond to decision information requests (see explanatory notes, page 19). <sup>6</sup> For indictable prosecutions (i.e. prosecutions in the Crown Court), the decision issued date reflects the issue of a 'Statement of Complaint' (SOC), prior to a committal hearing. In many cases the SOC could not be issued in a timely manner during 2020/21 due to ongoing restrictions in court listing arrangements as a result of the COVID-19 pandemic.

# <u>Defendants Dealt with in the Magistrates' and Youth Courts by Outcome and PPS Region / Function</u> (Table 5b)

- During 2020/21, 21,315 defendants were dealt with in the Magistrates' and Youth Courts, a decrease of 26.3% on 2019/20 (28,936).
- Of the defendants dealt with during the current period, 81.1% were convicted (81.3% in 2019/20), 4.5% were acquitted (5.6% in 2019/20) and 14.5% had an 'other' outcome (13.1% in 2019/20).
- At 81.1% in 2020/21, the conviction rate is similar to that in 2019/20 (81.3%).



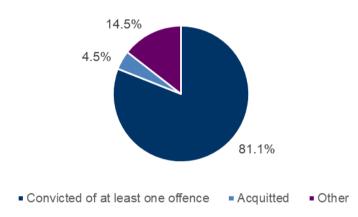


Table 1a: Files Received by File Type and PPS Region / Function

2019/20 and 2020/21 1

Number of files PPS Region / Function <sup>2</sup> Belfast and Western and Serious Crime Eastern Southern Unit All PPS Headquarters Financial Year File Type <sup>3</sup> Number Number Number Number Number Indictable 2020/21 783 554 747 14 2,098 Hybrid 10,776 7,379 374 157 18,686 19,872 Summary 10,833 8,741 3 295 All Files 22,392 16,674 1,124 40,656 466 2019/20 Indictable 714 689 545 22 1,970 Hybrid 11,991 8,079 539 389 20,998 6 20,364 Summary 10,658 9,246 454 **All Files** 865 43,332 23,363 17,870 1,234 % Change (Files Received) 2019/20 to 2020/21 -4.2% -6.7% -8.9% -46.1% -6.2%

<sup>&</sup>lt;sup>1</sup> 'Financial year' reflects the period from 1 April to 31 March.

<sup>&</sup>lt;sup>2</sup> 'Headquarters' includes Central Casework Section and Fraud and Departmental Section.

<sup>&</sup>lt;sup>3</sup> See explanatory notes, page 17.

Table 1b: Files Received from Police by Offence Classification 2019/20 and 2020/21 1

Number of files Change (2019/20 to 2020/21 2019/20 2020/21) Offence Classification<sup>2</sup> % Share % Share Number Number % Change Number Motoring offences 30.1% 12,767 31.8% 12,749 18 0.1% Violence against the person 11,321 28.2% 11,824 27.9% -503 -4.3% Drugs offences 3,499 8.7% 8.6% 3,664 -165 -4.5% Theft 3,060 7.6% 3,866 9.1% -20.8% -806 Criminal damage & Arson 2,848 7.1% 3,033 7.2% -6.1% -185 Sexual offences 1,457 3.6% 1,562 3.7% -6.7% -105 Public order 1,359 3.4% 1,509 3.6% -9.9% -150 764 1.9% 851 2.0% Burglary -87 -10.2% Possession of weapons 727 1.8% 1.8% -33 -4.3% 760 Fraud 548 1.4% 682 1.6% -19.6% -134 Robbery 137 0.3% 146 0.3% -9 -6.2% Other miscellaneous offences 1,685 -3.0% 4.2% 1,737 4.1% -52 **All Files** 40,172 42,383 -5.2% -2,211

<sup>&</sup>lt;sup>1</sup> 'Financial year' reflects the period from 1 April to 31 March. <sup>2</sup> See explanatory notes, page 17.

Table 1c: Files Submitted to PPS by Other Departments / Agencies

2019/20 and 2020/21 <sup>1</sup>

	202	20/21	2019/20		Change (2019/20 to 2020/21)	
Department / Agency <sup>2</sup>	Number	% Share	Number	% Share	Number	% Change³
Driver and Vehicle Agency	255	52.7%	382	40.3%	-127	-33.2%
Department for Communities	68	14.0%	277	29.2%	-209	-75.5%
Office of the Police Ombudsman for Northern Ireland	48	9.9%	115	12.1%	-67	-58.3%
Department of Agriculture, Environment and Rural Affairs <sup>4</sup>	40	8.3%	41	4.3%	-1	N/A
NI Environment Agency	28	5.8%	32	3.4%	-4	N/A
British Airports Authorities	14	2.9%	20	2.1%	-6	N/A
HM Revenue and Customs	11	2.3%	22	2.3%	-11	N/A
Other	20	4.1%	60	6.3%	-40	-66.7%
All Departments / Agencies	484		949		-465	-49.0%

<sup>&</sup>lt;sup>1</sup> 'Financial year' reflects the period from 1 April to 31 March.
<sup>2</sup> See explanatory notes, page 17.
<sup>3</sup> Some percentage changes are stated as 'N/A' due to base number being too small to allow for the calculation of a percentage.
<sup>4</sup> Figures for NI Environment Agency are presented separately.

Table 2: Information Requests Submitted to Police by Request Type and PPS Region / Function 2019/20 and 2020/21 <sup>1</sup>

			PPS I	Region / Function		ımber of reques
		Belfast and Eastern	Western and Southern	Serious Crime Unit	<u>Headquarters</u>	All PPS
Financial Year	Request Type <sup>3</sup>	Number	Number	Number	Number	Number
2020/21	Full File Request	2,215	1,915	104	24	4,258
	Decision Information Request	2,896	4,105	639	69	7,709
	Post Decision Information Request	7,444	6,382	526	27	14,379
	No Decision	11	29	1	0	41
	All Requests Submitted	12,566	12,431	1,270	0 <b>120</b>	26,387
2019/20	Full File Request	2,277	1,929	117	13	4,336
	Decision Information Request	3,256	4,720	852	79	8,907
	Post Decision Information Request	8,384	7,981	567	32	16,964
	No Decision	18	46	29	1	94
	All Requests Submitted	13,935	14,676	1,565	125	30,301
% Change (Requ	ests Submitted)					
2019/20 to 2020/2		-9.8%	-15.3%	-18.8%	-4.0%	-12.9%

<sup>&</sup>lt;sup>1</sup> 'Financial year' reflects the period from 1 April to 31 March. <sup>2</sup> 'Headquarters' includes Central Casework Section and Fraud and Departmental Section.

<sup>&</sup>lt;sup>3</sup> See explanatory notes, page 18.

Table 3a: Prosecutorial Decisions Issued by Decision Type and PPS Region / Function

2019/20 and 2020/21 1

Number of persons (decisions issued)

		PPS Region / Function <sup>2</sup>					
		Belfast and Eastern	Western and Southern	Serious Crime Unit	Headquarters	All PPS	
Financial Year	Type of Decision <sup>3</sup>	Number	Number	Number	Number	Number	
2020/21	Indictable prosecution	773	441	234	98	1,546	
	Summary prosecution	15,641	11,541	38	418	27,638	
	Total Prosecution	16,414	11,982	272	516	29,184	
	Caution	865	852	*	*	1,744	
	Informed warning	110	172	*	*	284	
	Youth conference	268	207	*	*	477	
	Other	137	234	*	*	371	
	Total Diversion	1,380	1,465	18	13	2,876	
	No Prosecution	7,283	5,128	1,065	92	13,568	
	All Decisions Issued	25,077	18,575	1,355	621	45,628	
2019/20	Indictable prosecution	884	549	244	111	1,788	
	Summary prosecution	16,321	12,453	65	820	29,659	
	Total Prosecution	17,205	13,002	309	931	31,447	
	Caution	1,003	925	*	*	1,948	
	Informed warning	141	186	*	*	328	
	Youth conference	326	243	*	*	575	
	Other	227	386	*	*	613	
	Total Diversion	1,697	1,740	19	8	3,464	
	No Prosecution	7,515	6,556	1,041	151	15,263	
	All Decisions Issued	26,417	21,298	1,369	1,090	50,174	
% Change (Dec	cisions Issued)						
2019/20 to 2020		-5.1%	-12.8%	-1.0%	-43.0%	-9.1%	

<sup>&</sup>lt;sup>1</sup> 'Financial year' reflects the period from 1 April to 31 March. <sup>2</sup> 'Headquarters' includes Central Casework Section and Fraud and Departmental Section.

<sup>&</sup>lt;sup>3</sup> See explanatory notes, page 18.

\*\*\* refers to a category where a detailed breakdown cannot be provided due to small numbers involved.

Table 3b: Prosecutorial Decisions Issued - Reasons for No Prosecution by PPS Region / Function

2019/20 and 2020/21 1

Number of persons (decisions issued) PPS Region / Function <sup>2</sup> Belfast and Western and Serious Eastern Southern Crime Unit All PPS Headquarters Financial Year Reason for no prosecution <sup>3</sup> Number Number Number Number Number 2020/21 Did not pass the evidential test 6,994 5,049 # 13,183 # Did not pass the public interest test 289 79 385 All no prosecution decisions 5,128 92 13,568 7,283 1,065 Did not pass the evidential test 2019/20 7.184 6,423 1.030 145 14.782 Did not pass the public interest test 481 331 133 11 6 All no prosecution decisions 7,515 6,556 1,041 151 15,263 % Change (No prosecution decisions issued) 2019/20 to 2020/21 -3.1% -21.8% 2.3% -39.1% -11.1%

<sup>&</sup>lt;sup>1</sup> 'Financial year' reflects the period from 1 April to 31 March.

<sup>&</sup>lt;sup>2</sup> 'Headquarters' includes Central Casework Section and Fraud and Departmental Section.

<sup>&</sup>lt;sup>3</sup> See explanatory notes, page 18 & 19.

<sup>&</sup>quot;-" refers to a count less than 3.

<sup>&</sup>quot;#" refers to a number >= 3 which has been suppressed to prevent disclosure of small numbers elsewhere.

Table 3c: Number of Days Required for the Issue of Prosecutorial Decisions by Decision Type (Median and 80th Percentile) 1,2

2019/20 and 2020/213

Calendar days 4 80<sup>th</sup> Percentile Median Financial Type of Decision<sup>5</sup> All PPS All PPS Year Indictable prosecution <sup>6</sup> 208 400 2020/21 Prosecution Summary prosecution 23 4 Caution 4 24 Informed warning 5 21 Diversion Youth conference 3 20 Other 5 28 No Prosecution 6 57 Indictable prosecution 148 363 2019/20 Prosecution Summary prosecution 29 4 4 26 Caution Informed warning 3 12 Diversion Youth conference 3 14 5 Other 35 10 69 No Prosecution

<sup>&</sup>lt;sup>1</sup> Timeliness data were previously presented as average (mean) figures. This has now been amended to reflect the values at the median (50th percentile) and 80th percentile. This is in line with the approach taken by the Department of Justice (Northern Ireland). Mean data can be provided on request.

<sup>&</sup>lt;sup>2</sup> Reflects police cases only.

<sup>&</sup>lt;sup>3</sup> 'Financial year' reflects the period from 1 April to 31 March.

<sup>&</sup>lt;sup>4</sup> Median and 80<sup>th</sup> percentile days include time taken for police to respond to decision information requests (see explanatory notes, page 19).

<sup>&</sup>lt;sup>5</sup> See explanatory notes, page 18.

<sup>&</sup>lt;sup>6</sup> For indictable prosecutions (i.e. prosecutions in the Crown Court), the decision issued date reflects the issue of a 'Statement of Complaint' (SOC), prior to a committal hearing. In many cases the SOC could not be issued in a timely manner during 2020/21 due to ongoing restrictions in court listing arrangements as a result of the COVID-19 pandemic.

Table 4: Summonses Issued in Police Cases by Service Method and PPS Region 2019/20 and 2020/21 1

Number of summonses PPS Region Belfast and Western and Serious Crime Eastern Southern Unit All Regions Financial Year Service Method<sup>2</sup> Number Number Number Number 2020/21 Postal Service 26 11,048 8,211 19,285 Personal Service 2,543 1,311 169 4,023 All Summonses 13,591 9,522 195 23,308 Postal Service 9,630 8,183 2019/20 40 17,853 Personal Service 8,994 4,061 174 13,229 214 18,624 12,244 31,082 All Summonses % Change (Summonses Issued) 2019/20 to 2020/21 -25.0% -27.0% -22.2% -8.9%

<sup>&</sup>lt;sup>1</sup> 'Financial year' reflects the period from 1 April to 31 March.

<sup>&</sup>lt;sup>2</sup> See explanatory notes, page 19.

Table 5a: Defendants Dealt with in the Crown Court by Outcome and PPS Region / Function 2019/20 and 2020/21 1

		PPS Region / Function <sup>2</sup>						
		Belfast and Eastern	Western and Southern	Serious Crime Unit	Headquarters	All PPS		
Financial Year	Outcome <sup>3</sup>	Number	Number	Number	Number	Number		
2020/21	Convicted of at least one offence	538	327	63	59	987		
	Acquitted	36	16	23	2	77		
	Other	5	3	3	2	13		
	All defendants	579	346	89	63	1,077		
	Conviction Rate (%) 4	92.9%	94.5%	70.8%	93.7%	91.6%		
2019/20	Convicted of at least one offence	651	476	172	81	1,380		
	Acquitted	53	52	63	19	187		
	Other	5	1	1	2	9		
	All defendants	709	529	236	102	1,576		
Con	Conviction Rate (%) 4	91.8%	90.0%	72.9%	79.4%	87.6%		
% Change (De 2019/20 to 2020	fendants dealt with) 0/21	-18.3%	-34.6%	-62.3%	-38.2%	-31.7%		

<sup>&</sup>lt;sup>1</sup> 'Financial year' reflects the period from 1 April to 31 March.
<sup>2</sup> 'Headquarters' includes Central Casework Section and Fraud and Departmental Section.
<sup>3</sup> See explanatory notes, page 19.
<sup>4</sup> See explanatory notes, page 20.

Table 5b: Defendants Dealt with in the Magistrates' and Youth Courts by Outcome and PPS Region / Function 2019/20 and 2020/21 <sup>1</sup>

			PPS	S Region / Function <sup>2</sup>		
		Belfast and Eastern	Western and Southern	Serious Crime Unit	Headquarters	All PPS
Financial Year	Outcome <sup>3</sup>	Number	Number	Number		Number
2020/21	Convicted of at least one offence	9,684	7,257	30	308	17,279
	Acquitted	577	357	5	13	952
	Other	1,740	1,285	24	35	3,084
	All defendants	12,001	8,899	59	356	21,315
	Conviction Rate (%) 3	80.7%	81.5%	50.8%	86.5%	81.1%
2019/20	Convicted of at least one offence	13,071	9,755	52	636	23,514
	Acquitted	974	632	2	26	1,634
	Other	2,085	1,582	37	84	3,788
	All defendants	16,130	11,969	91	746	28,936
	Conviction Rate (%) 3	81.0%	81.5%	57.1%	85.3%	81.3%
% Change (Det 2019/20 to 2020	fendants dealt with) 0/21	-25.6%	-25.6%	-35.2%	-52.3%	-26.3%

<sup>&</sup>lt;sup>1</sup> 'Financial year' reflects the period from 1 April to 31 March. <sup>2</sup> 'Headquarters' includes Central Casework Section and Fraud and Departmental Section.

<sup>&</sup>lt;sup>3</sup> See explanatory notes, page 20.

# **Explanatory Notes**

#### Table 1a

A file may refer to one or more individuals. 'File type' is based on the 'primary' offence (generally the most serious offence in terms of the potential penalties in law) in each case at the time the file is submitted to PPS. In general, summary offences relate to less serious criminal behaviour and are tried in the Magistrates' Court before a District Judge. Indictable offences relate to more serious criminal behaviour and are tried at the Crown Court before a judge, and in most cases, a jury. There are a number of hybrid offences which may be tried at either the Magistrates' or Crown Court, for example: theft; assault occasioning actual bodily harm, etc. For these offences, on taking a decision to prosecute, the Public Prosecutor must also decide whether the defendant should be tried in the Magistrates' Court or the Crown Court. In making this decision the prosecutor will consider whether the Magistrates' Court is the appropriate venue in that it has sufficient sentencing powers in relation to the gravity of the offence. For a range of offences, the defendant may also elect for trial in the Crown Court.

The figures include all files submitted by police (Police Service of Northern Ireland, Belfast / Londonderry Harbour Police, British Transport Police and Metropolitan Police Service), the Office of the Police Ombudsman for Northern Ireland and a range of statutory authorities, for example the Driver and Vehicle Agency and HM Revenue and Customs. It should be noted that files submitted by the Office of the Police Ombudsman for Northern Ireland may be considered by prosecutors in the regional offices or Headquarters.

#### Table 1b

The Offence Classifications used are standardised across the criminal justice organisations in Northern Ireland. While current classifications continue to mirror the Home Office Recorded Crime Offence Categories, there may be some variation in the offences included within each category.

Following a review of Offence Classifications in 2020, the Department of Justice Northern Ireland, along with other criminal justice organisations in Northern Ireland including the Public Prosecution Service for Northern Ireland, adopted an updated set of offence classifications. This was to ensure continued alignment with Home Office and Ministry of Justice offence classification rules. Data presented in Table 1b reflects these changes and data previously published for the 2019/20 financial year have been revised here. It should be noted that data published prior to 2019/20 will not be directly comparable with the updated Offence Classifications.

Files have been assigned to the respective categories on the basis of the 'primary' offence (see above) in each case at the time the file is submitted to PPS from police.

'Police' includes the Police Service of Northern Ireland, Belfast / Londonderry Harbour Police, British Transport Police and Metropolitan Police Service. Files received by the PPS Regions / Headquarters from the Office of the Police Ombudsman for Northern Ireland are included in Table 1c.

#### Table 1c

As of 'Statistical Bulletin Quarters 1-3 2018/19' Table 1c was amended to include all files submitted to the Public Prosecution Service from Departments or Agencies (excluding Police) rather than files submitted to Departmental section only. Therefore, it should be noted that data published prior to 2017/18 will not be directly comparable with data published since.

#### Table 2

The various types of request are defined as follows:

- Full file requests are designed to allow the PPS to ask the PSNI for a full file as defined in the relevant protocols.
- A decision information request (DIR) is issued by PPS to police where the evidence and information contained in an investigation file is incomplete and a further written report or action is required before a prosecutorial decision can be taken.
- Post decision information requests are designed to allow the PPS to ask the PSNI to gather
  additional evidential material or provide other information required at some further stage in the
  prosecution process (e.g. for trial).
- Finally a 'no decision' decision information request may issue when, on the evidence submitted by police in an investigation file, it is not possible to take a prosecution decision and it is not reasonable to issue a detailed DIR having regard to the number or type of deficiencies in the file.

#### Table 3a

More than one prosecutorial decision may be recorded against any individual within a case. Therefore 'type of decision' refers to the most serious decision issued, in the following order: Indictable prosecution; summary prosecution; diversion; and no prosecution. A number of types of prosecutorial decision are available to the prosecutor, as follows:

- Indictable prosecution applies in the more serious offences which may be heard in the Crown Court
- Summary prosecution applies to cases which may be heard in the Magistrates' Courts.
- A caution is a formal reprimand administered by the police. Whilst it is not a conviction it is recorded on a person's criminal record.
- An informed warning is also a formal reprimand administered by police and is recorded on a person's criminal record.
- A diversionary youth conference is an alternative to prosecution in court and may be used in
  cases where the defendant is a youth. This type of restorative conference may involve a
  number of parties, including the defendant, the victim and police. A youth conference is a
  formal process, and although not a conviction, is recorded on a person's criminal record.
- 'Other' diversionary options include referrals to the NI Driver Improvement Scheme or to a Community Restorative Justice Scheme.
- It should be noted that diversionary options are only available to prosecutors if the defendant admits that he/she has committed the offence and agrees to accept and participate in the diversionary option.
- A decision for no prosecution will be taken if the prosecutor decides that in any case being
  considered there is insufficient evidence or that it is not in the public interest to prosecute (see
  note regarding the Test for Prosecution below).

#### Table 3b

Prosecutions are initiated where the prosecutor is satisfied that the Test for Prosecution is met. There are two aspects to the Test:

a) Whether the evidence which can be offered in court is sufficient to provide a reasonable prospect of conviction (the evidential test); and

b) Whether prosecution is required in the public interest (the public interest test).

Each of these stages must be separately considered but a decision whether or not a prosecution is in the public interest can only arise when the evidential test has been satisfied.

#### Table 3c

Timeliness data was previously presented as average (mean) figures. This has now been amended to reflect the values at the median (50<sup>th</sup> percentile) and 80<sup>th</sup> percentile. This is in line with the approach taken by the Department of Justice (Northern Ireland). Mean data can be provided on request.

As mentioned in note to Table 3a, more than one prosecutorial decision may be recorded against any individual within a case. Therefore these figures are based on the first decision issued. Monitoring covers the period in calendar days from date initial papers (charge cases only) or full file is received by the PPS to the date the prosecutorial decision is issued. This excludes defendants for whom a warrant has been issued but includes any time taken for police to respond to decision information requests (see note to Table 2 above).

Median days is the number of days at which 50% of those persons included under counting rules have had a first decision issued. Eightieth percentile is the number of days at which 80% of those persons included under counting rules have had a first decision issued. Median and eightieth percentile days for indictable prosecution decisions include the time taken for the prosecutor's decision and for case preparation (i.e. where appropriate, ensuring that the case is ready for court). They also include time taken for response from police to any decision information requests. In indictable cases case preparation includes time required for the preparation of committal papers which contain the evidence, such as statements, exhibits etc., to be presented to the Crown Court. It may also include consideration of duties of disclosure by the prosecutor and applications to be made to the court. Data in this table is based on police files only.

#### Table 4

Information refers to police cases only. A summons may be served on a defendant either by post, or via a personal summons served by the police. The defendant will be required to attend court on the date stated on the summons. Following the commencement of Rule 2(6) of the Magistrates' Courts (Amendment No. 2) Rules 2009, in early 2010, the large majority of offences can now be dealt with by way of a postal summons. The only exceptions relate to corporate defendants, vulnerable defendants and those defendants who have not responded to a postal summons.

More than one summons may be issued in respect of an individual defendant in a case. For example, if the defendant does not attend court on the day stated on an initial postal summons, this will generally be followed up by a personal summons served by police.

#### Table 5a

Includes all defendants dealt with in the Crown Court during the period, based on results data supplied by the Northern Ireland Courts and Tribunals Service (via the Causeway Data Sharing Mechanism). Proceedings in the Crown Court generally follow the issue of a decision by PPS to prosecute on indictment. The category 'acquitted' includes the following outcomes: acquittals, acquittals by direction, No Bills, no evidence offered – defendant acquitted, left on books, proceedings stayed, unfit to plead – but found that he/she did not do the act, no case to answer - granted. 'Other' Includes defendant deceased, withdrawal – all charges, bound over for not having shown cause, bound over where charge withdrawn, withdrawn due to diversionary route. It should be noted that if an individual is

involved in more than one case which is resulted during this period, they will be counted as a separate defendant on each occasion.

#### Table 5b

Includes all defendants dealt with in the Magistrates' and Youth Courts during the period, based on results data supplied by the Northern Ireland Courts and Tribunals Service (via the Causeway Data Sharing Mechanism). Data reflect the number of persons where PPS has taken a decision to prosecute summarily; i.e. defendants against whom charges were withdrawn prior to decision are excluded. The category 'acquitted' includes the following outcomes: dismissed; no case to answer granted; and proceedings stayed. 'Other' includes: defendant deceased; withdrawal – all charges; bound over for not having shown cause; bound over where charge withdrawn; withdrawn due to diversionary route. Excludes persons returned for trial in the Crown Court. It should be noted that if an individual is involved in more than one case which is resulted during this period, they will be counted as a separate defendant on each occasion.

#### Tables 5a and 5b

Conviction rates are calculated on the basis of the number of persons convicted as a percentage of all persons dealt with during the period.

The Department of Justice publish conviction data on an annual basis; however this may not be directly comparable with data included in this report due to variations in data quality validations and counting rules.

#### **User Information**

#### **Data sources and validations**

The information presented in this bulletin is derived from the Case Management System (CMS), the main operational system in use within the PPS. This is a 'live' system with data being input on a daily basis.

It should be noted that the CMS is also linked to the CJSNI's Causeway data sharing mechanism. The first phase of Causeway ('DSM 0'), introduced in 2005/06, allowed police to submit files to the PPS electronically. The most recent phase ('DSM 1') was launched at the end of November 2009 and broadened the portfolio of information shared electronically. For example PPS are now supplied with court results by the Northern Ireland Courts and Tribunals Service which feed into the PPS Case Management System via Causeway.

The information is extracted using Business Objects. It is then validated and quality assured to ensure that the data is reliable and robust for use. Any inconsistencies are reported back to operational staff or to the PPS Information and Communications Technology Branch. If required, any necessary amendments are then made to the data.

#### Rounding conventions

Percentages have been rounded to one decimal place and may not always sum to 100%. Where a base number is less than 50, percentages are not provided.

#### Disclosure control

Where small numbers (less than 3) within the tables have the potential to disclose sensitive information, disclosure controls have been applied and numbers less than three have been suppressed (see notes to individual tables).

#### **Official Statistics**

These are 'Official Statistics' as defined in Section 6 of the Statistics and Registration Services Act 2007. Statisticians from the Northern Ireland Statistics and Research Agency are seconded to the PPS and are responsible for ensuring that the statistics produced comply with the Code of Practice for Official Statistics.

The PPS would value any feedback on this report and welcome recommendations on the future addition of data that may be of interest to readers. Contact details are provided overleaf.

## **Future publications**

The next Annual Statistical Bulletin covering the period 1 April 2021 to 31 March 2022 is due Summer 2022. The Quarterly Statistical Bulletin is temporarily suspended pending review.

## Copyright

This publication, excluding logos, may be reproduced free of charge in any format or medium for research, private study or for internal circulation within an organisation. This is subject to it being reproduced accurately and not used in a misleading context. The material must be acknowledged as Crown copyright and the title of the publication specified.

Statistics and Research
Policy and Information Unit
Public Prosecution Service
for Northern Ireland
Belfast Chambers
93 Chichester Street
Belfast BT1 3JR

www.ppsni.gov.uk

This document can be made available in a range of alternative formats

Published: 24 June 2021

