

PUBLIC PROSECUTION SERVICE FOR NORTHERN IRELAND

Statistical Bulletin: Quarter 1 2018/19

1 April 2018 to 30 June 2018



Contents

		Page
Infographic		1
Introduction		2
Summary of	Key Points	4
Table 1a	Files Received by File Type and PPS Region / Function	8
Table 1b	Files Received from Police by Offence Classification	9
Table 1c	Files Submitted to PPS Departmental Section by Source Department / Agency	10
Table 2	Information Requests Submitted to Police by Request Type and PPS Region / Function	11
Table 3a	Prosecutorial Decisions Issued by Decision Type and PPS Region / Function	12
Table 3b	Prosecutorial Decisions Issued – Reasons for No Prosecution by PPS Region / Function	13
Table 3c	Average Days Required for the Issue of Prosecutorial Decisions by Decision Type (PPS Regions)	14
Table 4	Summonses Issued in Police Cases by Service Method and PPS Region	15
Table 5a	Defendants Dealt with in the Crown Court by Outcome and PPS Region / Function	16
Table 5b	Defendants Dealt with in the Magistrates' and Youth Courts by Outcome and PPS Region / Function	17
Explanatory I	Notes	18
User Informa	tion	21


Note:

All statistics for the current financial year are provisional and may be subject to change.





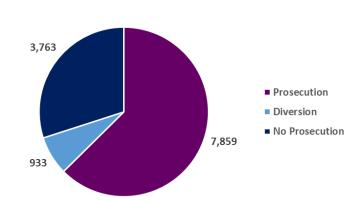
Statistical Bulletin Quarter 1 2018/19



Decisions Issued

12,555 decisions were issued in Quarter 1 2018/19

The Test for Prosecution was met for 70.0% of these decisions



Average Days to Issue a Decision

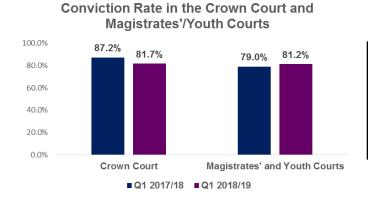


Indictable prosecution 222 days

Summary prosecution 24 days

No prosecution 47 days

Conviction Rates





www.nisra.gov.uk

Introduction

The Public Prosecution Service

The Public Prosecution Service for Northern Ireland (PPS), which is headed by the Director of Public Prosecutions, is the principal prosecuting authority in Northern Ireland. In addition to taking decisions as to prosecution in cases investigated by the police, it also considers cases investigated by other statutory authorities, such as HM Revenue and Customs.

The primary role of the PPS is to reach decisions to prosecute or not to prosecute and to have responsibility for the conduct of criminal proceedings. A range of options is also available for dealing with offenders other than through prosecution. These options include restorative cautioning, informed warnings and youth conferencing. Prosecutors may also refer offenders to the National Driver Alertness Scheme or to a Community Restorative Justice Scheme.

PPS Offices Belfast Chambers Newry Chambers PPS Offices Belfast and Eastern Region Western and Southern Region

PPS Regional Structure

There are two PPS regions. Each of the regions, Belfast and Eastern Region and Western and Southern Region, is headed by an Assistant Director (AD). The AD is responsible for working with the courts and the police to provide a high quality prosecution service in their area. The regions deal with a wide range of cases, from the less serious summary cases, which are heard in the Magistrates' Courts, through to more serious indictable cases which are heard in the Crown Court.

In addition there are four legal sections, based in PPS Headquarters, which are also headed at AD level. These are as follows:

- The Serious Crime Unit which deals with a range of the most serious offences including murder, manslaughter, rape and serious sexual offences and human trafficking.
- Central Casework Section which deals with some of the most high profile and difficult cases in Northern Ireland, including files relating to terrorism and organised crime;
- Fraud and Departmental Section which deals with serious and complex fraud files

submitted by the police, as well as files from public bodies; and

 High Court and International Section which deals with a range of specialist legal matters (for example, High Court bail applications, extradition and appeals to the Court of Appeal).

Corporate Services is responsible for the organisation's support services such as Policy and Information, Finance, Resource Management and ICT, as well as the Victim and Witness Care Unit (VWCU).

About this Bulletin

This bulletin presents key statistics on the activity of the PPS, including caseloads and prosecutorial decisions. It also includes data on the outcomes of prosecutions at court. The report provides information for the first three months of the 2018/19 financial year (i.e. 1 April 2018 to 30 June 2018) and includes comparisons for the equivalent period in 2017/18. Where appropriate detailed notes have been provided, which give an explanation of the relevant PPS processes and procedures.

All statistics for the current financial year are provisional and may be subject to change. For further details, see 'User Information' on page 21.

If you have any feedback, questions or requests for further information about this bulletin, please contact us as follows:

Policy and Information Unit Public Prosecution Service Belfast Chambers 93 Chichester Street Belfast BT1 3JR

Tel: 02890 897100

Deaf / hard of hearing (SMS): 07795 675528

Email: info@ppsni.gsi.gov.uk Website: www.ppsni.gov.uk

Summary of Key Points

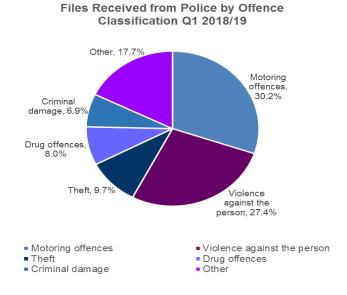
Figures quoted are for the first quarter of the financial year, 1 April 2018 to 30 June 2018, unless otherwise stated. This summary should be read together with the explanatory notes and user information provided (see pages 18 - 21).

Files Received by File Type and PPS Region / Function (Table 1a)

- The PPS received 11,273 files during the first quarter of 2018/19. This was an increase of 7.8% on 2017/18 (10,458).
- Just under half (48.4%) of all files received during the current period related to hybrid offences, 47.4% to summary offences and 4.3% to indictable offences.

Files Received from Police¹ by Offence Classification (Table 1b)

- During the first quarter of this financial year, PPS received a total of 11,050 files from police. This represents an 8.7% increase on the previous financial year (10,167).
- In terms of files received by offence classification, the majority fell into two categories; 'motoring' (30.2%) and 'violence against the person' (27.4%).
- The offence classification that has shown the largest increase in the number of files received compared with the corresponding quarter of 2017/18 was 'violence against the person' (+381). The largest decrease in the number of files received was for 'motoring offences' (-226). The largest percentage increase was for 'burglary' (29.2%), while 'motoring offences' had the largest percentage decrease in files received (-6.3%).



The 'Other' category consists of 'Other Miscellaneous offence' 5.3%, 'Public order' 3.9%, 'Sexual offence' 3.6%, 'Burglary' 2.0%, 'Possession of weapons' 1.6%, 'Fraud and forgery' 1.0% and 'Robbery' 0.3%.

¹ 'Police' includes the Police Service of Northern Ireland, Belfast/Londonderry Harbour Police and British Transport Police.

Files Submitted to PPS Departmental Section by Source Department / Agency (Table 1c)

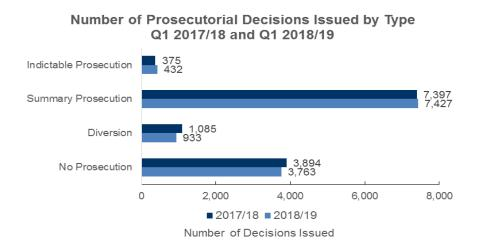
- A total of 191 files were submitted to PPS Departmental Section by departments and agencies during the first quarter of 2018/19, representing a 26.8% decrease on 2017/18 (261).
- During this quarter, the majority of files were submitted either by the Driver and Vehicle Agency (50.8%) or the Department for Communities (29.8%).

Information Requests Submitted to Police by Request Type and PPS Region / Function (Table 2)

- A total of 6,968 information requests were submitted to police during the current quarter, an increase of 2.3% on the previous financial year (6,811).
- More than half of all requests submitted during the current period were 'Post Decision Information Requests' (58.4%), 27.8% were 'Decision Information Requests' and 13.7% were 'Full File Requests'.

Prosecutorial Decisions Issued by Decision Type and PPS Region / Function (Table 3a)

- During the current quarter, 12,555 prosecutorial decisions were issued by the PPS, a decline of 1.5% on the total issued during 2017/18 (12,751).
- The evidential Test for Prosecution was met in the majority of cases considered by public prosecutors during the current period. Of the 12,555 decisions issued, 70.0% were for prosecution (7,859) or for diversion from the courts (933). This was relatively unchanged from 2017/18 (69.5%).
- Comparing the first quarter of 2017/18 and 2018/19, there was a 1.1% increase in the number of decisions to prosecute. This comprised of a 15.2% increase in indictable prosecution decisions while summary prosecution decisions also increased slightly by 0.4%. The number of diversionary decisions fell by 14.0% while no prosecution decisions fell by 3.4%.



Prosecutorial Decisions Issued – Reasons for No Prosecution by PPS Region / Function (Table 3b)

 Of the 3,763 no prosecution decisions issued during the first quarter of 2018/19, 96.9% did not pass the evidential test. The remaining 3.1% did not pass the public interest test.

Average Days Required² for the Issue of Prosecutorial Decisions by Decision Type – PPS Regions (Table 3c)

- The average number of calendar days required for the issue of an indictable prosecution decision has increased during the current period to 222 days, compared with 180 days during the equivalent period in 2017/18.
- During the current quarter, summary prosecution decisions required an average of 24 days, three days less than the previous financial year (27).
- The time taken for diversionary decisions has decreased across all types of diversions issued. Cautions required an average of 24 days (28 days in the first quarter of 2017/18), informed warnings 14 days (20 days in the first quarter of 2017/18) and youth conferences 12 days (14 days in the first quarter of 2017/18).

Summonses Issued in Police Cases by Service Method and PPS Region (Table 4)

- A total of 7,775 summonses were issued in police cases during the current period 2018/19, an increase of 2.7% on the same period in 2017/18 (7,570). Comparing 2017/18 and 2018/19, the number of summonses issued via postal service decreased by 5.3% while those issued via personal service increased by 18.1%.
- During this period 60.7% of summonses issued were served on the defendant by post (65.8% in quarter one 2017/18) and the remaining (39.3%) via personal service by police (34.2% in quarter one 2017/18).

Defendants Dealt with in the Crown Court by Outcome and PPS Region / Function (Table 5a)

- During the first quarter of 2018/19, 398 defendants were dealt with in the Crown Court. This was a decrease of 11.0% on the corresponding quarter 2017/18 (447).
- Of these defendants, 81.7% were convicted and 17.6% were acquitted.
- The conviction rate at 81.7% is a decrease on the first quarter of 2017/18 (87.2%)

² The average figures are based on calendar days and include the time taken for the police to respond to PPS decision information requests. For indictable prosecution decisions, PPS case preparation time is also included (see explanatory notes, page 19).

Defendants Dealt with in the Magistrates' and Youth Courts by Outcome and PPS Region / Function (Table 5b)

- A total of 7,824 defendants were dealt with in the Magistrates' and Youth Courts during quarter one of 2018/19, an increase of 4.6% on quarter one in 2017/18 (7,482).
- Of the defendants dealt with during the current period, 81.2% were convicted (79.0% in the same period in 2017/18), 6.2% were acquitted (6.7% in 2017/18) and 12.6% had an 'other' outcome (14.4% in the same period in 2017/18).
- At 81.2% in quarter one 2018/19, the conviction rate has increased by 2.2 percentage points from quarter one 2017/18 (79.0%).

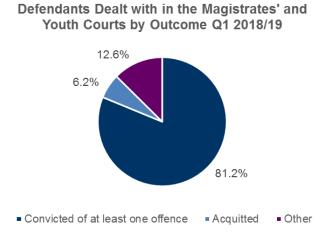


Table 1a: Files Received by File Type and PPS Region / Function

		PPS Region / Function ²					
		Belfast and Eastern	Western and Southern	Serious Crime Unit	Headquarters	All PPS	
Quarters F	File Type ³	Number	Number	Number	Number	Number	
Q1 2018/19	Indictable	189	140	148	4	481	
Н	Hybrid	3,023	2,151	190	87	5,451	
	Summary	2,607	2,616	1	117	5,341	
	All Files	5,819	4,907	339	208	11,273	
Q1 2017/18	Indictable	160	148	174	2	484	
	Hybrid	2,411	1,780	203	184	4,578	
	Summary	2,802	2,510	0	84	5,396	
	All Files	5,373	4,438	377	270	10,458	
% Change (Fil	les Received)						
Q1 2017/18 to		8.3%	10.6%	-10.1%	-23.0%	7.8%	

¹ 'Quarter' refers to the financial year; i.e. Quarter (Q1) reflects the period from 1 April to 30 June ² The Serious Crime Unit was established in January 2016. 'Headquarters' includes Central Casework Section and Fraud and Departmental Section.

³ See explanatory notes, page 18.

Table 1b: Files Received from Police by Offence Classification

						Number of files
	Q1 20)18/19	Q1 2	017/18		7/18 to Q1 8/19)
Offence Classification ²	Number	% Share	Number	% Share	Number	% Change
Motoring offences	3,342	30.2%	3,568	35.1%	-226	-6.3%
Violence against the person	3,029	27.4%	2,648	26.0%	381	14.4%
Theft	1,077	9.7%	835	8.2%	242	29.0%
Drugs offences	885	8.0%	686	6.7%	199	29.0%
Criminal damage	765	6.9%	617	6.1%	148	24.0%
Public order	426	3.9%	451	4.4%	-25	-5.5%
Sexual offences	403	3.6%	385	3.8%	18	4.7%
Burglary	217	2.0%	168	1.7%	49	29.2%
Possession of weapons	179	1.6%	165	1.6%	14	8.5%
Fraud and forgery	112	1.0%	96	0.9%	16	16.7%
Robbery	30	0.3%	37	0.4%	-7	N/A
Other miscellaneous offences	585	5.3%	511	5.0%	74	14.5%
All Files	11,050		10,167		883	8.7%

 ^{1 &#}x27;Quarter' refers to the financial year; i.e. Quarter 1 (Q1) reflects the period from 1 April to 30 June.
 2 See explanatory notes, page 18.
 3 Some percentage changes are stated as 'N/A' due to base number being too small to allow for the calculation of a percentage.

Table 1c: Files Submitted to PPS Departmental Section by Source Department / Agency

	Q1 2	018/19	Q1 20	017/18	(Q1 201	Number of files ange 7/18 to Q1 8/19)
Department / Agency	Number	% Share	Number	% Share	Number	% Change
Driver and Vehicle Agency	97	50.8%	68	26.1%	29	42.6%
Department for Communities	57	29.8%	162	62.1%	-105	-64.8%
NI Environment Agency	9	4.7%	5	1.9%	4	N/A
Department of Agriculture, Environment and Rural Affairs ²	7	3.7%	6	2.3%	1	N/A
Child Maintenance Service	4	2.1%	6	2.3%	-2	N/A
HM Revenue and Customs	3	1.6%	3	1.1%	0	N/A
Health and Safety Executive	1	0.5%	2	0.8%	-1	
National Crime Agency	1	0.5%	0	0.0%	1	N/A
Department for the Economy	0	0.0%	1	0.4%	-1	N/A
Other	12	6.3%	8	3.1%	4	N/A
All Departments / Agencies	191		261		-70	-26.8%

 ¹ 'Quarter' refers to the financial year; i.e. Quarter 1 (Q1) reflects the period from 1 April to 30 June.
 ² Figures for NI Environment Agency are presented separately.
 ³ Some percentage changes are stated as 'N/A' due to base number being too small to allow for the calculation of a percentage.

Table 2: Information Requests Submitted to Police by Request Type and PPS Region / Function

Number of requests PPS Region / Function ² Belfast and Western and Serious All PPS Headquarters Eastern Southern Crime Unit Quarters Request Type ³ Number Number Number Number Number 34 Full File Request 463 454 2 953 Q1 2018/19 **Decision Information Request** 670 1,111 143 14 1,938 Post Decision Information 2,050 1,869 144 6 4,069 Request No Decision 1 6 1 0 8 **All Requests Submitted** 3,184 3,440 322 22 6,968 Full File Request 400 424 62 2 888 Q1 2017/18 **Decision Information Request** 783 139 26 1,996 1,048 Post Decision Information 1,970 1,783 15 3,912 144 Request No Decision 2 10 3 0 15 **All Requests Submitted** 3,155 3,265 6,811 348 43 % Change (Requests Submitted) Q1 2017/18 to Q1 2018/19 0.9% 5.4% -7.5% -48.8% 2.3%

¹ 'Quarter' refers to the financial year; i.e. Quarter 1 (Q1) reflects the period from 1 April to 30 June.

² The Serious Crime Unit was established in January 2016. 'Headquarters' includes Central Casework Section and Fraud and Departmental Section.

³ See explanatory notes, page 18.

Table 3a: Prosecutorial Decisions Issued by Decision Type and PPS Region / Function

Number of persons (decisions issued) PPS Region / Function ² Belfast and Western and Serious All PPS Eastern Southern Crime Unit Headquarters Type of Decision³ Quarters Number Number Number Number Number Q1 2018/19 Indictable prosecution 157 139 53 83 432 Summary prosecution 3,959 3,257 26 185 7,427 79 Total Prosecution 4,116 3,396 268 7,859 Caution 277 275 # 559 Informed warning 29 41 71 Youth conference 77 61 139 Other 63 101 0 0 164 **Total Diversion** # 446 478 933 _ No Prosecution 1,850 3,763 1,645 # **All Decisions Issued** 317 307 6,412 5,519 12,555 Indictable prosecution 53 38 Q1 2017/18 169 115 375 Summary prosecution 283 4,176 2,912 26 7,397 **Total Prosecution** 79 4,345 3,027 321 7,772 Caution 329 286 621 Informed warning 31 66 98 Youth conference 103 72 176 Other 69 121 0 0 190 **Total Diversion** 532 545 # _ 1,085 No Prosecution # 3.894 1.931 1.616 # **All Decisions Issued** 6,808 5,188 379 376 12,751 % Change (Decisions Issued) Q1 2017/18 to Q1 2018/19 -5.8% 6.4% -16.4% -18.4% -1.5%

¹ 'Quarter' refers to the financial year; i.e. Quarter 1 (Q1) reflects the period from 1 April to 30 June.

² The Serious Crime Unit was established in January 2016, 'Headquarters' includes Central Casework Section and Fraud and Departmental Section.

³ See explanatory notes, page 19.

[&]quot;-"refers to a count less than 3.

[&]quot;#" refers to a number >= 3 which has been supressed to prevent disclosure of small numbers elsewhere.

Table 3b: Prosecutorial Decisions Issued - Reasons for No Prosecution by PPS Region / Function

Number of persons (decisions issued) PPS Region / Function ² Belfast and Western and Serious Crime Unit Southern Headquarters All PPS Eastern Quarters Reason for no prosecution³ Number Number Number Number Number Q1 2018/19 Did not pass the evidential test 1,771 1,610 3,646 Did not pass the public interest test 79 35 117 All no prosecution decisions 1,850 1,645 230 38 3,763 Did not pass the evidential test Q1 2017/18 1,816 1,591 286 52 3,745 Did not pass the public interest test 115 25 2 149 All no prosecution decisions 54 1,931 1,616 293 3,894 % Change (No prosecution decisions issued) Q1 2017/18 to Q1 2018/19 1.8% -21.5% -29.6% -3.4% -4.2%

^{1 &#}x27;Quarter' refers to the financial year; i.e. Quarter 1 (Q1) reflects the period from 1 April to 30 June.

² The Serious Crime Unit was established in January 2016. 'Headquarters' includes Central Casework Section and Fraud and Departmental Section

³ See explanatory notes, page 19.

[&]quot;-"refers to a count less than 3.

[&]quot;#" refers to a number >= 3 which has been supressed to prevent disclosure of small numbers elsewhere.

Table 3c: Average Days Required for the Issue of Prosecutorial Decisions by **Decision Type (PPS Regions)**

			Average (calendar) days
Quarters	Type of Decis	ion ²	All Regions
Q1 2018/19	Danasantian	Indictable prosecution	222
	Prosecution	Summary prosecution	24
		Caution	24
	Diversion	Informed warning	14
	Diversion	Youth conference	12
		Other	26
	No Prosecution	n	47
Q1 2017/18	Prosecution	Indictable prosecution	180
		Summary prosecution	27
		Caution	28
	Diversion	Informed warning	20
	Diversion	Youth conference	14
		Other	40
	No Prosecution	n	 54

¹ 'Quarter' refers to the financial year; i.e. Quarter 1 (Q1) reflects the period from 1 April to 30 June ² Average days includes time taken for police to respond to decision information requests (see explanatory notes, page 19).

³ See explanatory notes, page 19.

Table 4: Summonses Issued in Police Cases by Service Method and PPS Region

		Number of sum PPS Region					
		Belfast and Eastern	Western and Southern	Serious Crime Unit	All Regions		
Quarters	Service Method ²	Number	Number	Number	Number		
Q1 2018/19	Postal Service	2,354	2,349	17	4,720		
	Personal Service	2,048	956	51	3,055		
	All Summonses	4,402	3,305	68	7,775		
Q1 2017/18	Postal Service	2,906	2,065	13	4,984		
	Personal Service	1,414	1,151	21	2,586		
	All Summonses	4,320	3,216	34	7,570		
% Change (Su	ummonses Issued)						
Q1 2017/18 to		1.9%	2.8%	100.0%	2.7%		

¹ 'Quarter' refers to the financial year; i.e. Quarter 1 (Q1) reflects the period from 1 April to 30 June.

² See explanatory notes, page 20.

Table 5a: Defendants Dealt with in the Crown Court by Outcome and PPS Region / Function

			PP:	S Region / Function	•	ersons (defendan
		Belfast and Eastern	Western and Southern	Serious Crime Unit	Headquarters	All PPS
Quarters	Outcome ³	Number	Number	Number	Number	Number
Q1 2018/19	Convicted of at least one offence	134	140	29	22	325
	Acquitted	19	25	19	7	70
	Other	0	2	0	1	3
	All defendants	153	167	48	30	398
	Conviction Rate (%) ³	87.6%	83.8%	60.4%	73.3%	81.7%
21 2017/18	Convicted of at least one offence	198	124	32	36	390
	Acquitted	29	8	15	4	56
	Other	0	0	0	1	1
	All defendants	227	132	47	41	447
	Conviction Rate (%) ³	87.2%	93.9%	68.1%	87.8%	87.2%
	efendants dealt with) 0 Q1 2018/19 ⁴	-32.6%	26.5%	2.1%	-26.8%	-11.0%

 ¹ 'Quarter' refers to the financial year; i.e. Quarter 1 (Q1) reflects the period from 1 April to 30 June.
 ² The Serious Crime Unit was established in January 2016. 'Headquarters' includes Central Casework Section and Fraud and Departmental Section.
 ³ See explanatory notes, page 20.

Table 5b: Defendants Dealt with in the Magistrates' and Youth Courts by Outcome and PPS Region / Function

			PP:	S Region / Function ²	Number of per-	sons (defendant
		Belfast and Eastern	Western and Southern	Serious Crime Unit	Headquarters	All PPS
Quarter	Outcome ³	Number	Number	Number	Number	Number
Q1 2018/19	Convicted of at least one offence	3,361	2,817	28	146	6,352
	Acquitted	294	176	5	11	486
	Other	490	452	9	35	986
	All defendants	4,145	3,445	42	192	7,824
	Conviction Rate (%) ³	81.1%	81.8%	66.7%	76.0%	81.2%
Q1 2017/18	Convicted of at least one offence	3,205	2,520	15	169	5,909
	Acquitted	310	185	2	2	499
	Other	623	410	10	31	1,074
	All defendants	4,138	3,115	27	202	7,482
	Conviction Rate (%) ³	77.5%	80.9%	55.6%	83.7%	79.0%
% Change (D Q1 2017/18 to	efendants dealt with) o Q1 2018/19	0.2%	10.6%	55.6%	-5.0%	4.6%

¹ 'Quarters' refers to the financial year; i.e. Quarter 1 (Q1) reflects the period from 1 April to 30 June. ² The Serious Crime Unit was established in January 2016. 'Headquarters' includes Central Casework Section and Fraud and Departmental Section.

³ See explanatory notes, page 20.

Explanatory Notes

Table 1a

A file may refer to one or more individuals. 'File type' is based on the 'primary' offence (generally the most serious offence in terms of the potential penalties in law) in each case at the time the file is submitted to PPS. In general, *summary offences* relate to less serious criminal behaviour and are tried in the Magistrates' Court before a District Judge. *Indictable offences* relate to more serious criminal behaviour and are tried at the Crown Court before a judge, and in most cases, a jury. There are a number of *hybrid offences* which may be tried at either the Magistrates' or Crown Court, for example: theft; assault occasioning actual bodily harm, etc. For these offences, on taking a decision to prosecute, the Public Prosecutor must also decide whether the defendant should be tried in the Magistrates' Court or the Crown Court. In making this decision the prosecutor will consider whether the Magistrates' Court is the appropriate venue in that it has sufficient sentencing powers in relation to the gravity of the offence. For a range of offences, the defendant may also elect for trial in the Crown Court.

The figures include all files submitted by police (Police Service of Northern Ireland, Belfast / Londonderry Harbour Police and British Transport Police), the Office of the Police Ombudsman and a range of statutory authorities, for example the Driver and Vehicle Agency and HM Revenue and Customs. It should be noted that files submitted by the Office of the Police Ombudsman may be considered by prosecutors in the regional offices or Headquarters.

Table 1b

The Offence Classifications used are standardised across the criminal justice organisations in Northern Ireland. While current classifications continue to mirror the Home Office Recorded Crime Offence Categories, there may be some variation in the offences included within each category. Therefore, data published on Recorded Crime Offence Groups prior to 2014/15 will not be directly comparable with the Offence Classifications.

Files have been assigned to the respective categories on the basis of the 'primary' offence (see above) in each case at the time the file is submitted to PPS from police.

'Police' includes the Police Service of Northern Ireland, Belfast / Londonderry Harbour Police and British Transport Police. Files received by the PPS Regions / Headquarters from the Office of the Police Ombudsman are excluded.

Table 2

The various types of request are defined as follows:

- Full file requests are designed to allow the PPS to ask the PSNI for a full file as defined in the relevant protocols.
- A decision information request (DIR) is issued by PPS to police where the evidence and information contained in an investigation file is incomplete and a further written report or action is required before a prosecutorial decision can be taken.
- Post decision information requests are designed to allow the PPS to ask the PSNI to gather
 additional evidential material or provide other information required at some further stage in the
 prosecution process (e.g. for trial).
- Finally a 'no decision' decision information request may issue when, on the evidence submitted by police in an investigation file, it is not possible to take a prosecution decision and

it is not reasonable to issue a detailed DIR having regard to the number or type of deficiencies in the file.

Table 3a

More than one prosecutorial decision may be recorded against any individual within a case. Therefore 'type of decision' refers to the most serious decision issued, in the following order: Indictable prosecution; summary prosecution; diversion; and no prosecution. A number of types of prosecutorial decision are available to the prosecutor, as follows:

- Indictable prosecution applies in the more serious offences which may be heard in the Crown Court.
- Summary prosecution applies to cases which may be heard in the Magistrates' Courts.
- A caution is a formal reprimand administered by the police. Whilst it is not a conviction it is recorded on a person's criminal record.
- An informed warning is also a formal reprimand administered by police and is recorded on a person's criminal record.
- A diversionary youth conference is an alternative to prosecution in court and may be used in
 cases where the defendant is a youth. This type of restorative conference may involve a
 number of parties, including the defendant, the victim and police. A youth conference is a
 formal process, and although not a conviction, is recorded on a person's criminal record.
- 'Other' diversionary options include referrals to the NI Driver Improvement Scheme or to a Community Restorative Justice Scheme.
- It should be noted that diversionary options are only available to prosecutors if the defendant admits that he/she has committed the offence and agrees to accept and participate in the diversionary option.
- A decision for no prosecution will be taken if the prosecutor decides that in any case being considered there is insufficient evidence or that it is not in the public interest to prosecute (see note regarding the Test for Prosecution below).

Table 3b

Prosecutions are initiated where the prosecutor is satisfied that the Test for Prosecution is met. There are two aspects to the Test:

- a) Whether the evidence which can be offered in court is sufficient to provide a reasonable prospect of conviction (the evidential test); and
- b) Whether prosecution is required in the public interest (the public interest test).

Each of these stages must be separately considered but a decision whether or not a prosecution is in the public interest can only arise when the evidential test has been satisfied.

Table 3c

As mentioned in note to Table 3a, more than one prosecutorial decision may be recorded against any individual within a case. Therefore these figures are based on the first decision issued. Monitoring covers the period in calendar days from date initial papers (charge cases only) or full file is received by the PPS to the date the prosecutorial decision is issued. This excludes defendants for whom a warrant has been issued but includes any time taken for police to respond to decision information requests (see note to Table 2 above). Average days for indictable prosecution decisions include the time taken for the prosecutor's decision and for case preparation (i.e. where appropriate, ensuring that the case is ready for court). In indictable cases case preparation includes time required for the preparation of committal papers which contain the evidence, such as statements, exhibits etc., to be presented to the

Crown Court. It may also include consideration of duties of disclosure by the prosecutor and applications to be made to the court.

Table 4

Information refers to police cases only. A summons may be served on a defendant either by post, or via a personal summons served by the police. The defendant will be required to attend court on the date stated on the summons. Following the commencement of Rule 2(6) of the Magistrates' Courts (Amendment No. 2) Rules 2009, in early 2010, the large majority of offences can now be dealt with by way of a postal summons. The only exceptions relate to corporate defendants, vulnerable defendants and those defendants who have not responded to a postal summons.

More than one summons may be issued in respect of an individual defendant in a case. For example, if the defendant does not attend court on the day stated on an initial postal summons, this will generally be followed up by a personal summons served by police.

Table 5a

Includes all defendants dealt with in the Crown Court during the period, based on results data supplied by the Northern Ireland Courts and Tribunals Service (via the Causeway Data Sharing Mechanism). Proceedings in the Crown Court generally follow the issue of a decision by PPS to prosecute on indictment. The category 'acquitted' includes the following outcomes: acquittals, acquittals by direction, No Bills, no evidence offered – defendant acquitted, left on books, proceedings stayed, unfit to plead – but found that he/she did not do the act, no case to answer - granted. 'Other' Includes defendant deceased, withdrawal – all charges, bound over for not having shown cause, bound over where charge withdrawn, withdrawn due to diversionary route. It should be noted that if an individual is involved in more than one case which is resulted during this period, they will be counted as a separate defendant on each occasion.

Table 5b

Includes all defendants dealt with in the Magistrates' and Youth Courts during the period, based on results data supplied by the Northern Ireland Courts and Tribunals Service (via the Causeway Data Sharing Mechanism). Data reflect the number of persons where PPS has taken a decision to prosecute summarily; i.e. defendants against whom charges were withdrawn prior to decision are excluded. The category 'acquitted' includes the following outcomes: dismissed; no case to answer granted; and proceedings stayed. 'Other' includes: defendant deceased; withdrawal – all charges; bound over for not having shown cause; bound over where charge withdrawn; withdrawn due to diversionary route. Excludes persons returned for trial in the Crown Court. It should be noted that if an individual is involved in more than one case which is resulted during this period, they will be counted as a separate defendant on each occasion.

Tables 5a and 5b

Conviction rates are calculated on the basis of the number of persons convicted as a percentage of all persons dealt with during the period.

The Department of Justice publish conviction data on an annual basis; however this may not be directly comparable with data included in this report due to variations in data quality validations and counting rules.

User Information

Data sources and validations

The information presented in this bulletin is derived from the Case Management System (CMS), the main operational system in use within the PPS. This is a 'live' system with data being input on a daily basis.

It should be noted that the CMS is also linked to the CJSNI's Causeway data sharing mechanism. The first phase of Causeway ('DSM 0'), introduced in 2005/06, allowed police to submit files to the PPS electronically. The most recent phase ('DSM 1') was launched at the end of November 2009 and broadened the portfolio of information shared electronically. For example PPS are now supplied with court results by the Northern Ireland Courts and Tribunals Service which feed into the PPS Case Management System via Causeway.

The information is extracted using Business Objects. It is then validated and quality assured to ensure that the data is reliable and robust for use. Any inconsistencies are reported back to operational staff or to the PPS Information and Communications Technology Branch. If required, any necessary amendments are then made to the data.

All statistics for the current financial year have now been finalised.

Rounding conventions

Percentages have been rounded to one decimal place and may not always sum to 100%. Where a base number is less than 50, percentages are not provided.

Disclosure control

Where small numbers (less than 3) within the tables have the potential to disclose sensitive information, disclosure controls have been applied and numbers less than three have been suppressed (see notes to individual tables).

Official Statistics

These are 'Official Statistics' as defined in Section 6 of the Statistics and Registration Services Act 2007. Statisticians from the Northern Ireland Statistics and Research Agency are seconded to the PPS and are responsible for ensuring that the statistics produced comply with the Code of Practice for Official Statistics.

The PPS would value any feedback on this report and welcome recommendations on the future addition of data that may be of interest to readers. Contact details are provided overleaf.

Future publications

The next Statistical Bulletin, covering the period 1 April 2018 to 30 September 2018, will be published 15th November 2018.

Copyright

This publication, excluding logos, may be reproduced free of charge in any format or medium for research, private study or for internal circulation within an organisation. This is subject to it being reproduced accurately and not used in a misleading context. The material must be acknowledged as Crown copyright and the title of the publication specified.

Policy and Information Unit Public Prosecution Service for Northern Ireland Belfast Chambers 93 Chichester Street Belfast BT1 3JR

www.ppsni.gov.uk

This document can be made available in a range of alternative formats

Published: 30th August 2018

