# Statistical Bulletin: Cases Involving Hate Crime 2014/15

1 April 2014 to 31 March 2015







# **Contents**

		Page
Introduction	on	2
Part One: (	Cases Involving Hate Crime Submitted by the PSNI	5
Summary of	of Key Points	6
Table 1	Cases Involving Hate Crime - Files Received from Police by PPS Region / Function	8
Table 2	Cases Involving Hate Crime - Files Received from Police by Offence Classification	9
Table 3	Cases Involving Hate Crime - Prosecutorial Decisions Issued by Decision Type	10
Table 4	Cases Involving Hate Crime - Reasons for No Prosecution	11
Table 5	Cases Involving Hate Crime - Defendants Dealt with in the Crown Court by Outcome	12
Table 6	Cases Involving Hate Crime - Defendants Dealt with in the Magistrates' and Youth Courts by Outcome	13
	Cases Considered by a PPS Prosecutor to have Involved Hate Crime which was 'Aggravated by Hostility'	14
Summary of	of Key Points	15
Table 7	Cases Considered by a PPS Prosecutor to have Involved Hate Crime which was 'Aggravated by Hostility' - Prosecutorial Decisions Issued by Decision Type	17
Table 8	Cases Considered by a PPS Prosecutor to have Involved Hate Crime which was 'Aggravated by Hostility' - Reasons for No Prosecution	18
Table 9	Cases Considered by a PPS Prosecutor to have Involved Hate Crime which was 'Aggravated by Hostility' - Defendants Dealt with in the Crown Court by Outcome	19
Table 10	Cases Considered by a PPS Prosecutor to have Involved Hate Crime which was 'Aggravated by Hostility' - Defendants Dealt with in the Magistrates' and Youth Courts by Outcome	20
Explanator	ry Notes	21
User Inforr	mation	25

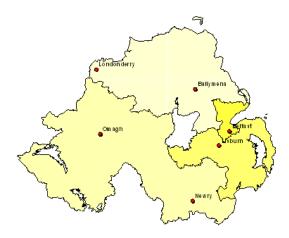
# Introduction

#### The Public Prosecution Service

The Public Prosecution Service for Northern Ireland (PPS), which is headed by the Director of Public Prosecutions, is the principal prosecuting authority in Northern Ireland. In addition to taking decisions as to prosecution in cases investigated by the police, it also considers cases investigated by other statutory authorities, such as HM Revenue and Customs.

The primary role of the PPS is to reach decisions to prosecute or not to prosecute and to have responsibility for the conduct of criminal proceedings. A range of options is also available for dealing with offenders other than through prosecution. These options include restorative cautioning, informed warnings and youth conferencing. Prosecutors may also refer offenders to the NI Driver Improvement Scheme or to a Community Restorative Justice Scheme.

# **PPS Regional Office Locations**



The PPS is a regionally based organisation. There are four regions, each of which is headed by a Regional Prosecutor. The Regional Prosecutor has overall responsibility for decisions as to prosecution in that region, with the exception of those cases which are considered by prosecutors in Headquarters. Headquarters Sections deal with specialised areas of work and include Central Prosecutions, Fraud and Departmental Prosecutions, Policy Section and High Court and International Matters.

#### **Hate Crime**

Two distinct definitions are applied in cases involving hate crime, as recorded by the Police Service of Northern Ireland (PSNI) and the PPS. These are outlined below.

#### PSNI: Cases Involving Hate Crime

There is no statutory definition of 'hate crime'. In recording hate crime, the PSNI have adopted the definition for racially motivated crime recommended by the Stephen Lawrence Inquiry, namely: 'Any crime, which is perceived to be racist by the victim or any other person'.

PSNI apply the principles of this definition to record all types of hate crime, including those relating to:

- Racist incidents:
- Homophobic incidents (sexual orientation);
- Sectarian incidents;
- Faith / religious incidents (non-sectarian);
- Disability incidents; and
- Transphobic incidents.

# PPS: Cases Considered by a Prosecutor to have Involved Hate Crime which was 'Aggravated by Hostility'

While there is no statutory definition of hate crime, the law does provide for a 'statutory aggravating feature'. This is applied if, in the view of a prosecutor, this aspect of a case can be proved to the evidential standard; that is, beyond reasonable doubt. If a Judge accepts that this aspect of the case is proven beyond reasonable doubt, he/she must increase the sentence imposed.

The statutory aggravating feature is provided for by the Criminal Justice (No. 2) (Northern Ireland) Order 2004. The four statutory categories of aggravated offences are:

- Race;
- Religion;
- · Sexual orientation; and
- Disability.

There is no statutory category of 'sectarian' or 'transphobic', corresponding to the PSNI definition of hate crime. Where applicable, offences motivated by sectarianism may be considered to be aggravated on the basis of either race or religion, depending on the circumstances of the case. It may be that some offences, which are considered in broad terms to be sectarian, do not fall within either statutory category of race or religion. In such situations the offence can still be prosecuted, but the legislation relating to the aggravation element will not apply.

As there is a requirement to satisfy the evidential standard, not all cases involving hate crimes will be considered by the PPS to be 'aggravated by hostility'. Additionally, cases may be identified by a prosecutor as being 'aggravated by hostility' which were not originally recorded by the PSNI as involving hate crime.

As the definition of hate crime is perception-based, even if there is insufficient evidence of the hostility element, it remains a hate crime. If there is a conviction for a substantive offence, it is a conviction for a hate crime.

The accompanying explanatory notes (see pages 21-22) provide more detail in respect of the definitions outlined above.

#### About this Bulletin

This bulletin is set out in two parts:

- In Part One, Tables 1 6 present key statistics in relation to cases involving hate crime submitted to the PPS by the PSNI.
- In Part Two, Tables 7 10 present key statistics in relation to cases considered by a prosecutor to have involved hate crime which was 'aggravated by hostility'.

The statistical information provided in this bulletin includes caseloads, prosecutorial decisions and the outcomes of prosecutions at court. Data is provided for the full 2014/15 financial year (i.e. 1 April 2014 to 31 March 2015) and include comparisons for the equivalent period in 2013/14. Figures in respect of defendants whose cases were presented in court as 'aggravated by hostility' and the number who received enhanced sentences have also been included for the 2014/15 financial year.

All statistics for the current financial year have been finalised. For further details, see 'User Information' on page 25.

If you have any feedback, questions or requests for further information about this bulletin, please contact us as follows:

Central Management Unit Public Prosecution Service Linum Chambers 2 Bedford Square Bedford Street Belfast BT2 7ES

Tel: 02890 897100

Deaf / hard of hearing (SMS): 07795 675528

Fax: 02890 897030

Email: <a href="mailto:info@ppsni.gsi.gov.uk">info@ppsni.gsi.gov.uk</a> Website: <a href="mailto:www.ppsni.gov.uk">www.ppsni.gov.uk</a> Part One:

**Cases Involving Hate Crime Submitted by the PSNI** 

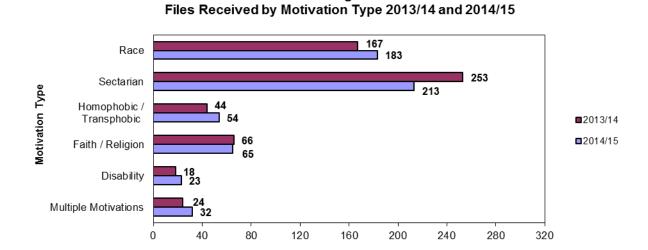
# **Summary of Key Points**

Figures quoted are for the financial year, 1 April 2014 to 31 March 2015, unless otherwise stated. This summary should be read together with the explanatory notes provided (see pages 21 - 24).

# Files Received from Police by PPS Region / Function (Table 1)

- During the 2014/15 financial year, the PPS received 570 files involving hate crime. This was a decrease of 2 on 2013/14 (572).
- Almost two-fifths (37%) of files received during 2014/15 related to sectarian crimes.
   This compared with 44% during 2013/14.

Cases Involving Hate Crime:



#### Files Received by Offence Classification (Table 2)

• During 2014/15, the majority of files received involving hate crime fell into two categories, 'violence against the person' (49%) or 'public order' (21%).

Number of Files Received

• Comparing 2013/14 and 2014/15, files received involving violent offences rose by 2 to 277, while those involving public order offences fell by 35 to 122.

#### **Prosecutorial Decisions Issued by Decision Type (Table 3)**

- During 2014/15, prosecutorial decisions were issued by the PPS in respect of 807 persons in cases involving hate crime. This was a decrease of 3% on the total issued during 2013/14 (835).
- The evidential Test for Prosecution was met in the majority of cases during 2014/15.
   Of the 807 persons for whom decisions were issued, 59% were issued with a
   decision for prosecution (403) or for diversion from the courts (71). This was lower
   than in 2013/14 (63%).

#### **Reasons for No Prosecution (Table 4)**

 Of the 333 decisions for no prosecution issued during 2014/15, the vast majority (98%) did not pass the evidential test. The remaining 2% did not pass the public interest test.

# **Defendants Dealt with in the Crown Court by Outcome (Table 5)**

- During 2014/15, 36 defendants were dealt with in the Crown Court. This was a decrease of 67 on the 2013/14 financial year (103).
- Of the defendants dealt with during 2014/15, 94.4% were convicted. This compares with a conviction rate of 86.4% during the previous year.

# Defendants Dealt with in the Magistrates' and Youth Courts by Outcome (Table 6)

- A total of 383 defendants were dealt with in the Magistrates' and Youth Courts during 2014/15, a decrease of 12 on 2013/14 (395).
- Of the defendants dealt with during 2014/15, 67.4% were convicted. This compares with a conviction rate of 67.8% during the previous year.

# Cases Involving Hate Crime: Defendants Dealt with in the Magistrates' and Youth Courts 2014/15

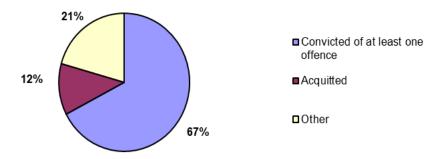


Table 1: Cases Involving Hate Crime - Files Received from Police by PPS Region / Function 2013/14 and 2014/15

			PPS Region / Function <sup>1</sup>					
		Belfast	Eastern	Northern	Western and Southern	Headquarters	All PPS	
Year	Motivation <sup>2</sup>	Number	Number	Number	Number	Number	Number	
2014/15	Race	61	42	50	29	1	183	
	Sectarian	73	31	77	27	5	213	
	Homophobic / Transphobic	10	15	19	10	0	54	
	Faith / Religion	17	15	25	6	2	65	
	Disability	6	3	7	5	2	23	
	Multiple Motivations	11	2	14	5	0	32	
	All files	178	108	192	82	10	570	
2013/14	Race	53	34	54	26	0	167	
	Sectarian	108	20	83	36	6	253	
	Homophobic / Transphobic	14	9	14	7	0	44	
	Faith / Religion	30	10	23	2	1	66	
	Disability	2	3	11	2	0	18	
	Multiple Motivations	11	4	5	2	2	24	
	All files	218	80	190	75	9	572	
Change (Nu	mber of Files Received)	210	00	190	73	3	,	
2013/14 to 2		-40	28	2	7	1	-2	

<sup>&</sup>lt;sup>1</sup> Headquarters Sections deal with specialist work and include Central Prosecutions, Fraud and Departmental Prosecutions, Policy and High Court and International Matters.

<sup>&</sup>lt;sup>2</sup> See explanatory notes, page 21.

Table 2: Cases Involving Hate Crime - Files Received from Police by Offence Classification 2013/14 and 2014/15

		Offence Classification <sup>1</sup>							
		Violence against the person	Public order	Criminal damage	All other offence groups	All Offence Classifications			
Year	Motivation <sup>2</sup>	Number	Number	Number	Number	Number			
2014/15	Race	94	33	34	22	183			
	Sectarian	94	61	23	35	213			
	Homophobic / Transphobic	32	6	6	10	54			
	Faith / Religion	25	15	11	14	65			
	Disability	15	0	1	7	23			
	Multiple Motivations	17	7	1	7	32			
	All files	277	122	76	95	570			
2013/14	Race	93	30	21	23	167			
	Sectarian	94	101	26	32	253			
	Homophobic / Transphobic	32	4	5	3	44			
	Faith / Religion	28	15	10	13	66			
	Disability	15	0	1	2	18			
	Multiple Motivations	13	7	1	3	24			
	All files	275	157	64	76	572			
Chango (Nun	nber of Files Received)								
2013/14 to 20		2	-35	12	19	-2			

<sup>&</sup>lt;sup>1</sup> See explanatory notes, page 23.

<sup>&</sup>lt;sup>2</sup> See explanatory notes, page 21.

Table 3: Cases Involving Hate Crime - Prosecutorial Decisions Issued by Decision Type 2013/14 and 2014/15

				pe of Decision	Number of persons	(decisions issue
			Ту	'		
		Indictable prosecution	Summary prosecution	Diversion	No Prosecution	All Decisions Issued
Year	Motivation <sup>2</sup>	Number	Number	Number	Number	Number
2014/15	Race	10	122	20	98	250
	Sectarian	12	157	22	139	330
	Homophobic / Transphobic	1	24	12	29	66
	Faith / Religion	3	45	9	38	95
	Disability	2	4	4	11	21
	Multiple Motivations	2	21	4	18	45
	All decisions	30	373	71	333	807
2013/14	Race	5	104	16	90	215
	Sectarian	50	170	33	111	364
	Homophobic / Transphobic	2	19	2	37	60
	Faith / Religion	12	54	9	50	125
	Disability	2	7	1	15	25
	Multiple Motivations	2	32	2	10	46
	All decisions	73	386	63	313	835
Change (Nun	nber of Decisions Issued)					
2013/14 to 20		-43	-13	8	20	-28

<sup>&</sup>lt;sup>1</sup> See explanatory notes, page 23.

<sup>&</sup>lt;sup>2</sup> See explanatory notes, page 21.

Table 4: Cases Involving Hate Crime - Reasons for No Prosecution

Number of persons (decisions issued)

Year	Reason for no prosecution 1	
2014/15	Did not pass the evidential test	327
	Did not pass the public interest test	6
	All no prosecution decisions	333
2013/14	Did not pass the evidential test	304
	Did not pass the public interest test	9
	All no prosecution decisions	313
	mber of No Prosecution Decisions Issued)	20
2013/14 to 2	U14/15	20

<sup>&</sup>lt;sup>1</sup> See explanatory notes, page 23.

Table 5: Cases Involving Hate Crime - Defendants Dealt with in the Crown Court by Outcome 2013/14 and 2014/15

					Number of per	rsons (defendants)		
			Outcome <sup>1</sup>					
		Convicted of at least one offence	Acquitted	Other	_All defendants	Conviction Rate		
Year	Motivation <sup>2</sup>	Number	Number	Number	Number	%		
2014/15	Race	4	0	0	4			
	Sectarian	22	1	Ö	23			
	Homophobic / Transphobic	2	0	0	2			
	Faith / Religion	3	0	0	3			
	Disability	2	1	0	3			
	Multiple Motivations	1	0	0	1			
	All defendants	34	2	0	36	94.4%		
2013/14	Race	7	1	0	8			
	Sectarian	63	4	0	67			
	Homophobic / Transphobic	6	7	0	13			
	Faith / Religion	10	2	0	12			
	Disability	1	0	0	1			
	Multiple Motivations	2	0	0	2			
	All defendants	89	14	0	103	86.4%		
	umber of Defendants Dealt with)							
2013/14 to 2	2014/15	-55	-12	0	-67			

<sup>&</sup>lt;sup>1</sup> See explanatory notes, page 24.

<sup>&</sup>lt;sup>2</sup> See explanatory notes, page 21.

Table 6: Cases Involving Hate Crime - Defendants Dealt with in the Magistrates' and Youth Courts by Outcome 2013/14 and 2014/15

		Number of persons (defendants  Outcome 1					
		Convicted of at least one offence	Acquitted	Other	All defendants	Conviction Rate	
Year	Motivation <sup>2</sup>	Number	Number	Number	Number	%	
2014/15	Race	89	11	14	114		
	Sectarian	110	13	38	161		
	Homophobic / Transphobic	16	2	6	24		
	Faith / Religion	28	8	14	50		
	Disability	2	1	1	4		
	Multiple Motivations	13	11	6	30		
	All defendants	258	46	79	383	67.4%	
2013/14	Race	75	4	18	97		
	Sectarian	119	11	41	171		
	Homophobic / Transphobic	20	5	5	30		
	Faith / Religion	35	18	13	66		
	Disability	3	0	5	8		
	Multiple Motivations	16	0	7	23		
	All defendants	268	38	89	395	67.8%	
	umber of Defendants Dealt with)						
2013/14 to 2	2014/15	-10	8	-10	-12		

<sup>&</sup>lt;sup>1</sup> See explanatory notes, page 24.

<sup>&</sup>lt;sup>2</sup> See explanatory notes, page 21.

		-				
ப		rt	- 1	A		
_	1			w		
	u			••	v	

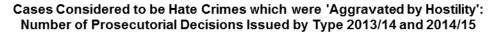
Cases Considered by a PPS Prosecutor to have Involved Hate Crime which was 'Aggravated by Hostility'

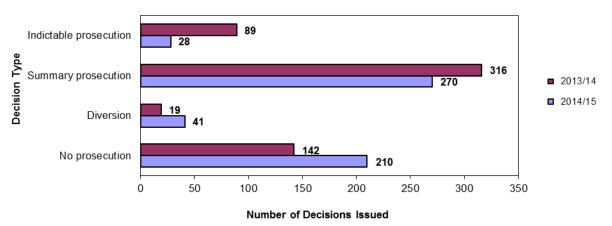
# **Summary of Key Points**

Figures quoted are for the financial year, 1 April 2014 to 31 March 2015, unless otherwise stated. This summary should be read together with the explanatory notes provided (see pages 21 - 24).

### **Prosecutorial Decisions Issued by Decision Type (Table 7)**

- During 2014/15, prosecutorial decisions were issued by the PPS in respect of 549 persons in cases considered to have involved hate crime which was 'aggravated by hostility'. This was lower than the total issued during 2013/14 (566).
- The evidential Test for Prosecution was met in the majority of cases considered by prosecutors during 2014/15. Of the 549 persons for whom prosecutorial decisions were issued, three-fifths (62%) were issued with a decision for prosecution (298) or for diversion from the courts (41). This was lower than in 2013/14 (75%).





#### **Reasons for No Prosecution (Table 8)**

 Of the 210 decisions issued for no prosecution during 2014/15, the vast majority (97%) did not pass the evidential test. The remaining 3% did not pass the public interest test.

#### **Defendants Dealt with in the Crown Court by Outcome (Table 9)**

- During 2014/15, 53 defendants were dealt with in the Crown Court. This was a decrease of 49 on the 2013/14 financial year (102).
- Of these 53 defendants, 43 were prosecuted in court on the basis that the alleged offences were aggravated by hostility.

- The conviction rate was 86.8% compared to 94.1% in 2013/14.
- Thirteen of the 46 defendants convicted during 2014/15 were recorded as having received an increased sentence where the Judge accepted that the aggravating feature of the offence(s) had been proven beyond reasonable doubt.

# Defendants Dealt with in the Magistrates' and Youth Courts by Outcome (Table 10)

- A total of 284 defendants were dealt with in the Magistrates' and Youth Courts during 2014/15, a decrease on 2013/14 (336).
- Of these 284 defendants, 204 were prosecuted in court on the basis that the alleged offences were aggravated by hostility.
- The conviction rate was 68.7% compared to 63.7% in 2013/14.
- Forty of the 195 defendants convicted during 2014/15 were recorded as having received an increased sentence where the Judge accepted that the aggravating feature of the offence(s) had been proven beyond reasonable doubt.

Cases Considered by a Prosecutor to have Involved Hate Crime which was 'Aggravated by Hostility': Defendants Dealt with in the Magistrates' and Youth Courts 2014/15

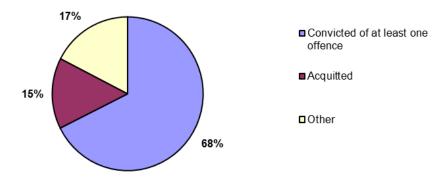


Table 7: Cases Considered by a Prosecutor to have Involved Hate Crime which was 'Aggravated by Hostility' - Prosecutorial Decisions Issued by Decision Type

			Type of Decision <sup>1</sup>					
	Aggravation	Indictable prosecution	Summary prosecution	Diversion	No Prosecution	All Decisions Issued		
Year	Classification <sup>2</sup>	Number	Number	Number	Number	Number		
2014/15	Race	11	118	17	73	219		
	Sexual Orientation	6	21	9	14	50		
	Religion	10	120	15	113	258		
	Disability	0	3	0	4	7		
	Multiple Motivations	1	8	0	6	15		
	All decisions	28	270	41	210	549		
2013/14	Race	8	100	6	40	154		
	Sexual Orientation	4	15	1	28	48		
	Religion	75	196	10	73	354		
	Disability	2	0	1	0	3		
	Multiple Motivations	0	5	1	1	7		
	All decisions	89	316	19	142	566		
Change (Nur	mber of Decisions Issued)							
2013/14 to 20		-61	-46	22	68	-17		

<sup>&</sup>lt;sup>1</sup> See explanatory notes, page 23.

<sup>&</sup>lt;sup>2</sup> See explanatory notes, page 22.

Table 8: Cases Considered by a Prosecutor to have Involved Hate Crime which was 'Aggravated by Hostility' - Reasons for No Prosecution

Number of persons (decisions issued) Reason for no prosecution 1 Year Did not pass the evidential test 2014/15 204 Did not pass the public interest test 6 All no prosecution decisions 210 Did not pass the evidential test 2013/14 138 Did not pass the public interest test All no prosecution decisions 142 **Change (Number of No Prosecution Decisions Issued)** 2013/14 to 2014/15 68

<sup>&</sup>lt;sup>1</sup> See explanatory notes, page 23.

Table 9: Cases Considered by a Prosecutor to have Involved Hate Crime which was 'Aggravated by Hostility'
- Defendants Dealt with in the Crown Court by Outcome

				Outcome 1,2	Number of pe	
		Convicted of at least one offence 4	Acquitted	Other	All defendants	Conviction Rate 5
	Aggravation					
Year	Classification <sup>3</sup>	Number	Number	Number	Number	%
2014/15	Race	7	2	0	9	
2011/10	Sexual Orientation	2	0	0	2	
	Religion	34	5	0	39	
	Disability	2	0	0	2	
	Multiple Motivations	1	0	0	1	
	All defendants	46	7	0	53	86.8%
2013/14	Race	7	1	0	8	
	Sexual Orientation	4	1	Ō	5	
	Religion	84	4	0	88	
	Disability	1	0	0	1	
	Multiple Motivations	0	0	0	0	
	All defendants	96	6	0	102	94.1%
Change (Nu	mber of Defendants Dealt with)					
2013/14 to 2		-50	1	0	-49	

<sup>&</sup>lt;sup>1</sup> See explanatory notes, page 24.

<sup>&</sup>lt;sup>2</sup> Of the 53 defendants dealt with during 2014/15, 43 were prosecuted in court on the basis that the alleged offences were aggravated by hostility (see explanatory notes, page 22).

<sup>&</sup>lt;sup>3</sup> See explanatory notes, page 22.

<sup>&</sup>lt;sup>4</sup> Based on information recorded by the Northern Ireland Courts and Tribunals Service. During 2014/15 13 of the 46 defendants convicted received an increased sentence where the Judge accepted that the aggravating feature of the offence(s) had been proven beyond reasonable doubt (see explanatory note, page 22).

<sup>&</sup>lt;sup>5</sup> All 46 defendants convicted during 2014/15 were convicted in respect of offences where there was an aggravating feature (see explanatory note, page 24).

Table 10: Cases Considered by a Prosecutor to have Involved Hate Crime which was 'Aggravated by Hostility' - Defendants Dealt with in the Magistrates' and Youth Courts by Outcome

		Outcome <sup>1,2</sup>					
		Convicted of at least one offence 4	_Acquitted	Other	All defendants	Conviction Rate 5	
	Aggravation						
Year	classification <sup>3</sup>	Number	Number	Number	Number	%	
2014/15	Race	90	10	12	112		
	Sexual Orientation	9	3	3	15		
	Religion	89	26	30	145		
	Disability	2	0	1	3		
	Multiple Motivations	5	2	2	9		
	All defendants	195	41	48	284	68.7%	
2013/14	Race	65	5	18	88		
	Sexual Orientation	13	5	5	23		
	Religion	131	52	36	219		
	Disability	1	0	0	1		
	Multiple Motivations	4	0	1	5		
	All defendants	214	62	60	336	63.7%	
Change (Nu	mber of Defendants Dealt with)						
2013/14 to 2		-19	-21	-12	-52		

<sup>&</sup>lt;sup>1</sup> See explanatory notes, page 24.

<sup>&</sup>lt;sup>2</sup> Of the 284 defendants dealt with during 2014/15, 204 were prosecuted in court on the basis that the alleged offences were aggravated by hostility (see explanatory notes, page 22).

<sup>&</sup>lt;sup>3</sup> See explanatory notes, page 22.

<sup>&</sup>lt;sup>4</sup> Based on information recorded by the Northern Ireland Courts and Tribunals Service. During 2014/15 40 of the 195 defendants convicted received an increased sentence where the Judge accepted that the aggravating feature of the offence(s) had been proven beyond reasonable doubt (see explanatory note, page 22).

<sup>&</sup>lt;sup>5</sup> During 2014/15, 6 defendants were convicted solely in respect of offences where there was no aggravating feature. Excluding these defendants, the overall conviction rate for 2014/15 was 66.5% (see explanatory note, page 24).

# **Explanatory Notes**

#### **Tables 1 - 6**

#### Cases Involving Hate Crime - Definitions Applied

Tables 1 to 6 are based on cases submitted to the PPS which have been flagged by the Police as involving hate crime. As set out above, the PSNI have adopted the definition for racially motivated incidents recommended by the Stephen Lawrence Inquiry, namely, 'Any incident, which is perceived to be racist by the victim or any other person'. The PSNI apply the principles of this definition to record all types of hate crimes.

There are six types of hate crime as listed below:

#### Race

A racist crime is defined as any crime which is perceived to be racist by the victim or any other person. A racial group can be defined as a group of persons defined by reference to race, colour, nationality or ethnic or national origins (this includes UK National origins, i.e. Scottish, English, Welsh and Irish) and references to a person's racial group refer to any racial group into which he/she falls. Racial group includes the Irish Traveller community.

#### Sectarian

A sectarian crime is defined as any crime which is perceived to be sectarian by the victim or any other person. The term 'sectarian', whilst not clearly defined, is a term almost exclusively used in Northern Ireland to describe crimes of bigoted dislike or hatred of members of a different religious or political group. It is broadly accepted that within the Northern Ireland context an individual or group must be perceived to be Catholic or Protestant, Nationalist or Unionist, or Loyalist or Republican.

#### Homophobic

A homophobic crime is defined as any crime which is perceived to be homophobic by the victim or any other person. Homophobia can be defined as a fear or dislike directed towards lesbian, gay or bisexual people, or a fear or dislike directed towards their perceived lifestyle, culture or characteristics.

#### Transphobic

A transphobic crime is defined as any crime which is perceived to be transphobic by the victim or any other person. Gender should not be confused with sexual orientation. A transsexual is a person who has 'gender dysphoria' or dissatisfaction with his or her own birth gender. Transsexuals may be lesbian, gay, bisexual or heterosexual and may or may not consider a crime perpetrated against them to be homophobic.

#### Faith/Religious (non-sectarian)

A faith/religious crime is defined as any crime which is perceived to be based upon prejudice towards or hatred of the faith of the victim or so perceived by the victim or any other person. A faith or religious group can be defined as a group of persons defined by reference to religious belief or lack of religious belief. This would include Christians, Muslims, Hindus, Sikhs and different sects within a religion. It also includes people who hold no religious belief at all.

#### Disability

A disability related crime is defined as any crime which is perceived to be based upon prejudice towards or hatred of the victim because of their disability or so perceived by the victim or any other

person. Disability can be defined as any physical or mental impairment which has a substantial and long-term adverse effect on a person's ability to carry out normal day to day activities.

A crime will be recorded as having a hate motivation where it meets at least one of the definitions provided above. However, some cases may have more than one motivation and are therefore recorded as having *multiple* motivations. This is to avoid double counting within the statistics.

#### **Tables 7 - 10**

# Cases Considered by a Prosecutor to have Involved Hate Crime which was 'Aggravated by Hostility' – Definitions Applied

Offences aggravated by hostility are provided for by the Criminal Justice (No. 2) (Northern Ireland) Order 2004.

An offence is aggravated by hostility if:

- (a) At the time of committing the offence, or immediately before or after doing so, the offender demonstrates towards the victim of the offence hostility based on:
- (i) The victim's membership (or presumed membership) of a racial group;
- (ii) The victim's membership (or presumed membership) of a religious group;
- (iii) The victim's membership (or presumed membership) of a sexual orientation group;
- (iv) A disability or presumed disability of the victim; or
- (b) The offence is motivated (wholly or partly) by hostility towards:
- (i) Members of a racial group based on their membership of that group;
- (ii) Members of a religious group based on their membership of that group;
- (iii) Members of a sexual orientation group based on their membership of that group;
- (iv) Persons who have a disability or a particular disability.

The definitions applied in the legislation are as follows:

- 'Disability' means any physical or mental impairment.
- 'Membership', in relation to a racial, religious or sexual orientation group, includes association with members of that group.
- 'Presumed' means presumed by the offender.
- 'Racial group' has the same meaning as in the Race Relations (Northern Ireland) Order 1997.
- 'Religious group' means a group of persons defined by reference to religious belief or lack of religious belief.
- 'Sexual orientation group' means a group of persons defined by reference to sexual orientation.

It should be noted that where there are multiple offences within an individual case, some offences may not in the view of the prosecutor have an aggravating feature.

Where there is sufficient evidence that an offence was aggravated by hostility, the PPS is required to ensure that the case is prosecuted and opened in court in accordance with the provisions of the Criminal Justice (No. 2) (Northern Ireland) Order 2004. This will apply in all cases of this type, unless there has been a change in circumstances, such as the unavailability of a key witness or other evidence.

If the Judge is satisfied that the aggravating element is proven, he/she must state so in open court and increase the sentence (i.e. over that which would otherwise have been imposed). Alternatively, if the

court concludes that an offence was aggravated by hostility without it being opened by the prosecution in court, the Judge may state in open court that the offence was aggravated by hostility and increase the sentence accordingly. Statistics for the numbers of defendants prosecuted at court / sentenced at court on this basis are available for the 2014/15 financial year only.

# Tabl<u>es 1 - 2</u>

A file may refer to one or more individuals.

For Table 2 the Offence Classifications used are standardised across the criminal justice organisations in Northern Ireland. While current classifications continue to mirror the Home Office Recorded Crime Offence Categories, there may be some variation in the offences included within each category. Therefore, data published on Recorded Crime Offence Groups prior to 2014 will not be directly comparable with the Offence Classification.

Files have been assigned to the respective categories on the basis of the 'primary' offence in each case at the time the file is submitted to PPS from police. The 'primary' offence is generally the most serious offence in terms of the potential penalties in law.

#### Table 3 / Table 7

More than one prosecutorial decision may be recorded against any individual within a case. Therefore 'type of decision' refers to the most serious decision issued, in the following order: Indictable prosecution; summary prosecution; diversion; and no prosecution. A number of types of prosecutorial decision are available to the prosecutor, as follows:

- Indictable prosecution applies in the more serious offences which may be heard in the Crown Court.
- Summary prosecution applies to cases which may be heard in the Magistrates' Courts.
- *A diversion* is a method of dealing with offenders that do not involve going through the courts. Diversionary options include cautions, informed warnings and youth conferences.
- A decision for no prosecution will be taken if the prosecutor decides that in any case being
  considered there is insufficient evidence or that it is not in the public interest to prosecute (see
  note regarding the Test for Prosecution below).

### Table 4 / Table 8

Prosecutions are initiated where the prosecutor is satisfied that the Test for Prosecution is met. There are two aspects to the Test:

- a) Whether the evidence which can be offered in court is sufficient to provide a reasonable prospect of conviction (the evidential test); and
- b) Whether prosecution is required in the public interest (the public interest test).

Each of these stages must be separately considered, but a decision whether or not a prosecution is in the public interest can only arise when the evidential test has been satisfied.

### Table 5 / Table 9

Includes all defendants dealt with in the Crown Court during the period, based on results data supplied by the Northern Ireland Courts and Tribunals Service (via the Causeway Data Sharing Mechanism). Proceedings in the Crown Court generally follow the issue of a decision by PPS to prosecute on indictment. The category 'acquitted' includes the following outcomes: acquittals, acquittals by direction, No Bills, no evidence offered – defendant acquitted, left on books, proceedings stayed, unfit to plead – but found that he/she did not do the act, no case to answer - granted. 'Other' Includes defendant deceased, withdrawal – all charges, bound over for not having shown cause, bound over where charge withdrawn, withdrawn due to diversionary route.

It should be noted that if an individual is involved in more than one case which is resulted during this period, they will be counted as a separate defendant on each occasion.

#### Table 6 / Table 10

Includes all defendants dealt with in the Magistrates' and Youth Courts during the period, based on results data supplied by the Northern Ireland Courts and Tribunals Service (via the Causeway Data Sharing Mechanism). Data reflect the number of persons where PPS has taken a decision to prosecute summarily; i.e. defendants against whom charges were withdrawn prior to decision are excluded. The category 'acquitted' includes the following outcomes: dismissed; no case to answer granted; and proceedings stayed. 'Other' includes: defendant deceased; withdrawal – all charges; bound over for not having shown cause; bound over where charge withdrawn; withdrawn due to diversionary route. Excludes persons returned for trial in the Crown Court.

It should be noted that if an individual is involved in more than one case which is resulted during this period, they will be counted as a separate defendant on each occasion.

### Tables 5 and 6 / Tables 9 and 10

These data reflect the *overall* outcome for the defendant. Some defendants may have been prosecuted for a mix of offences. In some instances a defendant with an outcome 'convicted of at least one offence' may have been acquitted of the hate motivated / aggravated by hostility offence but convicted of another offence. Outcomes for hate motivated / aggravated by hostility offences only are available for the 2014/15 financial year.

Conviction rates are calculated on the basis of the number of persons convicted as a percentage of all persons dealt with during the period.

# **User Information**

#### **Data sources and validations**

The information presented in this bulletin is derived from the PPS Case Management System (CMS), the main operational system in use within the PPS. This is a 'live' system with data being input / updated on a daily basis.

It should be noted that the CMS is linked to the CJSNI's Causeway data sharing mechanism. The first phase of Causeway ('DSM 0'), introduced in 2005/06, allowed police to submit files to the PPS electronically. The most recent phase ('DSM 1') was launched at the end of November 2009 and broadened the portfolio of information shared electronically. The information supplied by police via Causeway includes details of cases involving hate crimes.

The information is extracted using Business Objects. It is then validated and quality assured to ensure that the data is reliable and robust for use. Any inconsistencies are reported back to operational staff or to the PPS Information and Communications Technology Branch. If required, any necessary amendments are then made to the data. It should be noted that the recording of hate crime is not quality assured by PPS. However audits and data quality checks are routinely conducted by PSNI.

All statistics for the current financial year have been finalised.

#### **Rounding conventions**

Percentages have been rounded to whole numbers and as a consequence some percentages may not sum to 100.

#### **Official Statistics**

These are 'Official Statistics' as defined in Section 6 of the Statistics and Registration Services Act 2007. Statisticians from the Northern Ireland Statistics and Research Agency are seconded to the PPS and are responsible for ensuring that the statistics produced comply with the Code of Practice for Official Statistics.

The PPS would value any feedback on this report and welcome recommendations on the future addition of data that may be of interest to readers. Contact details are provided overleaf.

# **Future publications**

The next Statistical Bulletin on Hate Crime, covering the 2015/16 financial year (1 April 2015 to 31 March 2016), will be published during Summer 2016.

# Copyright

This publication, excluding logos, may be reproduced free of charge in any format or medium for research, private study or for internal circulation within an organisation. This is subject to it being reproduced accurately and not used in a misleading context. The material must be acknowledged as Crown copyright and the title of the publication specified.

Central Management Unit
Public Prosecution Service
for Northern Ireland
Linum Chambers
2 Bedford Square
Belfast BT2 7ES

www.ppsni.gov.uk

This document is available in a range of alternative formats

Published: 30 July 2015

